Texas Administrative Code

TITLE 30	ENVIRONMENTAL QUALITY
PART 1	TEXAS COMMISSION ON ENVIRONMENTAL QUALITY
CHAPTER 285	ON-SITE SEWAGE FACILITIES

Rules

<u>§285.1</u>	Purpose and Applicability
<u>§285.2</u>	Definitions
<u>§285.3</u>	General Requirements
<u>§285.4</u>	Facility Planning
<u>§285.5</u>	Submittal Requirements for Planning Materials
<u>§285.6</u>	Cluster Systems
<u>§285.7</u>	Maintenance Requirements
<u>§285.8</u>	Multiple On-Site Sewage Facility (OSSF) Systems on One Large Tract of Land
<u>§285.10</u>	Delegation to Authorized Agents
<u>§285.11</u>	General Requirements
<u>§285.12</u>	Review of Locally Administered Programs
<u>§285.13</u>	Revocation of Authorized Agent Delegation
<u>§285.14</u>	Charge-back Fee
<u>§285.20</u>	General Requirements
<u>§285.21</u>	Fees
<u>§285.30</u>	Site Evaluation
<u>§285.31</u>	Selection Criteria for Treatment and Disposal Systems
<u>§285.32</u>	Criteria for Sewage Treatment Systems
<u>§285.33</u>	Criteria for Effluent Disposal Systems
<u>§285.34</u>	Other Requirements
<u>§285.35</u>	Emergency Repairs
<u>§285.36</u>	Abandoned Tanks, Boreholes, Cesspools, and Seepage Pits
<u>§285.37</u>	On-Site Sewage Facilities and Water Treatment Equipment and Appliances
<u>§285.38</u>	Prevention of Unauthorized Access to On-Site Sewage Facilities (OSSFs)

On-Site Sewage Facilities Maintenance and Management Practices
OSSFs on the Recharge Zone of the Edwards Aquifer
Edwards Aquifer Protection Plan
Other Requirements
General Requirements
Duties and Responsibilities of Site Evaluators
Duties and Responsibilities of Installers
Duties and Responsibilities of Designated Representatives
Duties and Responsibilities of Registered Apprentices
Duties and Responsibilities of Maintenance Providers and Maintenance Technicians
Suspension or Revocation of License or Registration
Duties of Owners With Malfunctioning OSSFs
Authorized Agent Enforcement of OSSFs
General Requirements
Requirements and Conditions for Potentially Reducing the Size of an OSSF Disposal System for a Single Family Residence with a Graywater Reuse System or a Combined Reuse System
Figures
Tables

Purpose and Applicability

- (a) Purpose. The purpose of this chapter is to provide a comprehensive regulatory program for the management of on-site sewage facilities (OSSFs), as prescribed by the Texas Health and Safety Code, Chapter 366. This chapter establishes minimum standards for planning materials, construction, installation, alteration, repair, extension, operation, maintenance, permitting, and inspection of OSSFs. This chapter also provides the procedures for the designation of local governmental entities as authorized agents. The licensing of installers, designated representatives, and site evaluators and the registration of apprentices is included in Chapter 30 of this title (relating to Occupational Licenses and Registrations). Unauthorized discharge of effluent into or adjacent to the waters in the state is prohibited.
- (b) Applicability. This chapter applies to:
- (1) any person who has an ownership interest in an OSSF; or
- (2) any person who participates in any activity relating to the development of planning materials, construction, installation, alteration, repair, extension, operation, maintenance, permitting, inspection, or investigation of an OSSF; or
- (3) any governmental entity that is, desires to be, or was, designated as an authorized agent.

RULE §285.2

Definitions

The following words and terms in this section are in addition to the definitions in Chapter 3 and Chapter 30 of this title (relating to Definitions and Occupational Licenses and Registrations). The words and terms in this section, when used in this chapter, have the following meanings.

- (1) Aerobic digestion--The bacterial decomposition and stabilization of sewage in the presence of free oxygen.
- (2) Alter--To change an on-site sewage facility resulting in:
- (A) an increase in the volume of permitted flow;
- (B) a change in the nature of permitted influent;
- (C) a change from the planning materials approved by the permitting authority;
- (D) a change in construction; or
- (E) an increase, lengthening, or expansion of the treatment or disposal system.
- (3) Anaerobic digestion--The bacterial decomposition and stabilization of sewage in the absence of free oxygen.
- (4) Apprentice--An individual who has been properly registered with the executive director according to Chapter 30 of this title (relating to Occupational Licenses and Registrations), and is undertaking a training program under the direct supervision of a licensed installer.

- (5) Authorization to construct-Written permission from the permitting authority to construct an on-site sewage facility showing the date the permission was granted. The authorization to construct is the first part of the permit.
- (6) Authorized agent--A local governmental entity that has been delegated the authority by the executive director to implement and enforce the rules adopted under Texas Health and Safety Code, Chapter 366.
- (7) Borehole--A drilled hole four feet or greater in depth and one to three feet in diameter.
- (8) Certified professional soil scientist--An individual who has met the certification requirements of the American Society of Agronomy to engage in the practice of soil science.
- (9) Cesspool--A non-watertight, covered receptacle intended for the receipt and partial treatment of sewage. This device is constructed such that its sidewalls and bottom are open-jointed to allow the gradual discharge of liquids while retaining the solids for anaerobic decomposition.
- (10) Cluster system--A sewage collection, treatment, and disposal system designed to serve two or more sewage-generating units on separate legal tracts where the total combined flow from all units does not exceed 5,000 gallons per day.
- (11) Commercial or institutional facility--Any building that is not used as a single-family dwelling or duplex.
- (12) Compensation--A payment to construct, alter, repair, extend, maintain, or install an onsite sewage facility. Payment may be in the form of cash, check, charge, or other form of monetary exchange or exchange of property or services for service rendered.
- (13) Composting toilet--A self-contained treatment and disposal facility constructed to decompose non-waterborne human wastes through bacterial action.
- (14) Condensate drain--A pipe that is used for the disposal of water generated by air conditioners, refrigeration equipment, or other equipment.
- (15) Construct--To engage in any activity related to the installation, alteration, extension, or repair of an on-site sewage facility (OSSF), including all activities from disturbing the soils through connecting the system to the building or property served by the OSSF. Activities relating to a site evaluation are not considered construction.
- (16) Delegate--The executive director's act of assigning authority to implement the on-site sewage facility program under this chapter.
- (17) Designated representative--An individual who holds a valid license issued by the executive director according to Chapter 30 of this title (relating to Occupational Licenses and Registrations), and who is designated by the authorized agent to review permit applications, site evaluations, or planning materials, or conduct inspections on on-site sewage facilities.
- (18) Direct communication--The demonstrated ability of an installer and the apprentice to communicate immediately with each other in person, by telephone, or by radio.
- (19) Direct supervision--The responsibility of an installer to oversee, direct, and approve all actions of an apprentice relating to the construction of an on-site sewage facility, or the responsibility of a maintenance provider to oversee, direct, and approve all actions of a maintenance technician relating to the maintenance of an on-site sewage facility.
- (20) Discharge--To deposit, conduct, drain, emit, throw, run, allow to seep, or otherwise release or dispose of, or to allow, permit, or suffer any of these acts or omissions.
- (21) Edwards Aquifer--That portion of an arcuate belt of porous, waterbearing predominantly carbonate rocks (limestones) known as the Edwards (Balcones Fault Zone) Aquifer trending from west to east to northeast in Kinney, Uvalde, Medina, Bexar, Comal, Hays, Travis, and

Williamson Counties; and composed of the Salmon Peak Limestone, McKnight Formation, West Nueces Formation, Devil's River Limestone, Person Formation, Kainer Formation, Edwards Group, and Georgetown Formation, or as amended under Chapter 213 of this title (relating to Edwards Aquifer). The permeable aquifer units generally overlie the less-permeable Glen Rose Formation to the south, overlie the less-permeable Comanche Peak and Walnut formations north of the Colorado River, and underlie the less-permeable Del Rio Clay regionally.

- (22) Edwards Aquifer Recharge Zone--That area where the stratigraphic units constituting the Edwards Aquifer crop out, including the outcrops of other geologic formations in proximity to the Edwards Aquifer, where caves, sinkholes, faults, fractures, or other permeable features would create a potential for recharge of surface waters into the Edwards Aquifer. The recharge zone is identified as a geographic area delineated on official maps located in the agency's central office and in the appropriate regional office, or as amended by Chapter 213 of this title (relating to Edwards Aquifer).
- (23) Extend--To alter an on-site sewage facility resulting in an increase in capacity, lengthening, or expansion of the existing treatment or disposal system.
- (24) Floodplain (100-year)--Any area susceptible to inundation by flood waters from any source and subject to the statistical 100-year flood (has a 1% chance of flooding each year).
- (25) Floodway--The channel of a watercourse and the adjacent land areas (within a portion of the 100-year floodplain) that must be reserved in order to discharge the 100-year flood without cumulatively increasing the water surface elevation more than one foot above the 100-year flood elevation before encroachment into the 100-year floodplain.
- (26) Geotextile filter fabric--A non-woven fabric suitable for wastewater applications.
- (27) Gravel-less drainfield pipe--An eight-inch or ten-inch diameter geotextile fabric-wrapped piping product without gravel or media.
- (28) Grease interceptor--Floatation chambers where grease floats to the water surface and is retained while the clearer water underneath is discharged.
- (29) Groundwater--Subsurface water occurring in soils and geologic formations that are fully saturated either year-round or on a seasonal or intermittent basis.
- (30) Holding tank--A watertight container equipped with a high-level alarm used to receive and store sewage pending its delivery to an approved treatment process.
- (31) Individual--A single living human being.
- (32) Install--To put in place or construct any portion of an on-site sewage facility.
- (33) Installer--An individual who is compensated by another to construct an on-site sewage facility.
- (34) Local governmental entity--A municipality, county, river authority, or special district, including groundwater conservation districts, soil and water conservation districts, and public health districts.
- (35) Maintenance--Required or routine performance checks, examinations, upkeep, cleaning, or mechanical adjustments to an on-site sewage facility, including replacement of pumps, filters, aerator lines, valves, or electrical components. Maintenance does not include alterations.
- (36) Maintenance findings--The results of a required performance check or component examination on a specific on-site sewage facility.
- (37) Maintenance provider--An individual who maintains on-site sewage facilities for compensation. Through August 31, 2009, a maintenance company is a person or business that maintains on-site sewage facilities for compensation.

- (38) Maintenance technician--An individual who holds a valid registration issued by the executive director to maintain on-site sewage facilities and works under a maintenance provider.
- (39) Malfunctioning OSSF--An on-site sewage facility that is causing a nuisance or is not operating in compliance with this chapter.
- (40) Manufactured housing community--Any area developed or used for lease or rental of space for two or more manufactured homes.
- (41) Multi-unit residential development--Any area developed or used for a structure or combination of structures designed to lease or rent space to house two or more families.
- (42) Notice of approval--Written permission from the permitting authority to operate an on-site sewage facility. The notice of approval is the final part of the permit.
- (43) Nuisance--
- (A) sewage, human excreta, or other organic waste discharged or exposed in a manner that makes it a potential instrument or medium in the transmission of disease to or between persons;
- (B) an overflow from a septic tank or similar device, including surface discharge from or groundwater contamination by a component of an on-site sewage facility; or
 - (C) a blatant discharge from an OSSF.
- (44) On-site sewage disposal system--One or more systems that:
- (A) do not treat or dispose of more than 5,000 gallons of sewage each day; and
- (B) are used only for disposal of sewage produced on a site where any part of the system is located.
- (45) On-site sewage facility (OSSF)--An on-site sewage disposal system.
- (46) On-site waste disposal order--An order, ordinance, or resolution adopted by a local governmental entity and approved by the executive director.
- (47) Operate--To use an on-site sewage facility.
- (48) Owner--A person who owns property served by an on-site sewage facility (OSSF), or a person who owns an OSSF. This includes any person who holds legal possession or ownership of a total or partial interest in the structure or property served by an OSSF.
- (49) Owner's agent--An installer, professional sanitarian, or professional engineer who is authorized to submit the permit application and the planning materials to the permitting authority on behalf of the owner.
- (50) Permit--An authorization, issued by the permitting authority, to construct or operate an on-site sewage facility. The permit consists of the authorization to construct (including the approved planning materials) and the notice of approval.
- (51) Permitting authority--The executive director or an authorized agent.
- (52) Planning material--Plans, applications, site evaluations, and other supporting materials submitted to the permitting authority for the purpose of obtaining a permit.
- (53) Platted--The subdivision of property which has been recorded with a county or municipality in an official plat record.
- (54) Pretreatment tank--A tank placed ahead of a treatment unit that functions as an interceptor for materials such as plastics, clothing, hair, and grease that are potentially harmful to treatment unit components.
- (55) Professional engineer--An individual licensed by the Texas Board of Professional Engineers to engage in the practice of engineering in the State of Texas.
- (56) Professional sanitarian--An individual registered by the Texas Department of State Health Services to carry out educational and inspection duties in the field of sanitation in the State of Texas.

- (57) Proprietary system--An on-site sewage facility treatment or disposal system that is produced or marketed under exclusive legal right of the manufacturer or designer or for which a patent, trade name, trademark, or copyright is used by a person or company.
- (58) Recharge feature--Permeable geologic or manmade feature located on the Edwards Aquifer Recharge Zone where:
- (A) a potential for hydraulic interconnectedness between the surface and the aquifer exists; and
 - (B) rapid infiltration from the on-site sewage facility to the subsurface may occur.
- (59) Recreational vehicle park--A single tract of land that has rental spaces for two or more vehicles that are intended for recreational use only and has a combined wastewater flow of less than 5,000 gallons per day.
- (60) Regional office--A regional office of the agency.
- (61) Repair--To replace any components of an on-site sewage facility (OSSF) in situations not included under emergency repairs according to §285.35 of this title (relating to Emergency Repairs), excluding maintenance. The replacement of tanks or drainfields is considered a repair and requires a permit for the entire OSSF system.

RULE §285.3 General Requirements

- (a) Permit required. A person shall hold a permit and an approved plan to construct, alter, repair, extend, or operate an on-site sewage facility (OSSF) unless the OSSF meets one of the exceptions in subsection (f) of this section.
- (1) All aspects of the permitting, planning, construction, operation, and maintenance of OSSFs shall be conducted according to this chapter, or according to an order, ordinance, or resolution of an authorized agent.
- (2) The executive director is the permitting authority unless a local governmental entity has an OSSF order, ordinance, or resolution approved by the executive director. In areas where the executive director is the permitting authority, the staff from the appropriate regional office shall be responsible for the proper implementation of this chapter.
- (3) Permits shall be transferred to a new owner automatically upon sale or other legal transfer of an OSSF.
- (4) Conditioning of Permits. The permitting authority may require conditions to a permit in order to ensure that the permitted OSSF system will operate in accordance with the planning materials and system approval. Failure to comply with these conditions is a violation of the permit and this chapter. Any violation of a condition of a permit that would be considered an alteration as defined in §285.2(2) of this title (relating to Definitions) would require a new permit.
- (b) General Application Requirements.
- (1) The owner or owner's agent must obtain an authorization to construct from the permitting authority before construction may begin on an OSSF. Before an authorization to construct can be issued, the permitting authority shall require submittal of the following from the owner or owner's agent:
 - (A) an application, on the form provided by the permitting authority;
- (B) all planning materials, according to §285.5 of this title (relating to Submittal Requirements for Planning Materials);

- (C) the results of a site evaluation, conducted according to §285.30 of this title (relating to Site Evaluation); and
 - (D) the appropriate fee.
- (2) Variance requests shall be submitted with the application and shall be reviewed by the permitting authority according to subsection (h) of this section.
- (3) Before the permitting authority issues an authorization to construct, the owner of OSSFs identified in §285.91(12) of this title (relating to Tables) or the owner's agent, must record an affidavit in the county deed records of the county or counties where the OSSF is located. Additionally, the owner or the owner's agent must submit, to the permitting authority, an affidavit affirming the recording. An example of the affidavit is located in §285.90(2) of this title (relating to Figures). The affidavit must include:
 - (A) the owner's full name;
 - (B) the legal description of the property;
 - (C) that an OSSF requiring continuous maintenance is located on the property;
- (D) that the permit for the OSSF is transferred to the new owner upon transfer of the property; and
- (E) that at any time after the initial two-year service policy, the owner of an aerobic treatment system for a single family residence shall either obtain a maintenance contract within 30 days of the transfer or maintain the system personally.
- (c) Action on Applications. The permitting authority shall either approve or deny an application within 30 days of receiving an application. If the application and planning materials are approved, the permitting authority shall issue an authorization to construct. If the application and planning materials are denied, the permitting authority shall explain the reasons for the denial in writing to the owner, and the owner's agent.
- (d) Construction and Inspection.
- (1) An authorization to construct is valid for one calendar year from the date of its issuance. If the installer does not request a construction inspection by the permitting authority within one year of the issuance of the authorization to construct, the authorization to construct expires, and the owner will be required to submit a new application and application fee before an OSSF can be installed. A new application and application fee are not required if the owner decides not to install an OSSF.
- (2) The installer shall notify the permitting authority at least five working days (Monday through Friday, excluding holidays) before the date the OSSF will be ready for inspection.
- (3) The permitting authority shall conduct a construction inspection.
- (4) If the OSSF does not pass the construction inspection, the permitting authority shall:
- (A) at the close of the inspection, advise the owner and the owner's agent, if present, of the deficiencies identified and that the OSSF cannot be used until it passes inspection; and
- (B) within seven calendar days after the inspection, issue a letter to the owner and the owner's agent listing the deficiencies identified and stating that the OSSF cannot be used until it passes inspection.
- (5) If a reinspection is necessary, a reinspection fee may be assessed by the permitting authority.
- (6) The reinspection fee must be paid before the reinspection is conducted.
- (e) Notice of Approval.

- (1) Within seven calendar days after the OSSF has passed the construction inspection, the permitting authority shall issue, to the owner or owner's agent, a written notice of approval for the OSSF.
- (2) The notice of approval shall have a unique identification number, and shall be issued in the name of the owner.
- (f) Exceptions.
- (1) An owner of an OSSF will not be required to comply with the permitting, operation, and installation requirements of this chapter if the OSSF is not creating a nuisance and:
- (A) the OSSF was installed before September 1, 1989, provided the system has not been altered, and is not in need of repair;
- (B) the OSSF was installed before the effective date of the order, ordinance, or resolution in areas where the local governmental entity had an approved order, ordinance, or resolution dated before September 1, 1989, provided the system has not been altered and is not in need of repair; or
- (C) the owner received authorization to construct from a permitting authority before the effective date of this chapter.
- (2) No planning materials, permit, or inspection are required for an OSSF for a single family dwelling located on a tract of land that is ten acres or larger and:
 - (A) the OSSF is not causing a nuisance or polluting groundwater;
 - (B) all parts of the OSSF are at least 100 feet from the property line;
 - (C) the effluent is disposed of on the property; and
 - (D) the single family dwelling is the only dwelling located on that tract of land.
- (3) Connecting recreational vehicles or manufactured homes to rental spaces is not considered construction if the existing OSSF system is not altered.
- (g) Exclusions. The following systems are not authorized by this subchapter and may require a permit under Chapter 205 or Chapter 305 of this title (relating to General Permits for Waste Discharges or Consolidated Permits, respectively):
- (1) one or more systems that cumulatively treat and dispose of more than 5,000 gallons of sewage per day on one piece of property;
- (2) any system that accepts waste that is either municipal, agricultural, industrial, or other waste as defined in Texas Water Code, Chapter 26;
- (3) any system that will discharge into or adjacent to waters in the state; or
- (4) any new cluster systems.
- (h) Variances. Requests for variances from provisions of this chapter may be considered by the appropriate permitting authority on a case-by-case basis.
- (1) A variance may be granted if the owner, or a professional sanitarian or professional engineer representing the owner, demonstrates to the satisfaction of the permitting authority that conditions are such that equivalent or greater protection of the public health and the environment can be provided by alternate means. Variances for separation distances shall not be granted unless the provisions of this chapter cannot be met.
- (2) Any request for a variance under this subsection must contain planning materials prepared by either a professional sanitarian or a professional engineer (with appropriate seal, date, and signature).
- (i) Unauthorized systems. Boreholes, cesspools, and seepage pits are prohibited for installation or use. Boreholes, cesspools, and seepage pits that treat or dispose of less than 5,000 gallons of sewage per day shall be closed according to §285.36 of this title (relating to Abandoned Tanks,

Boreholes, Cesspools, and Seepage Pits). Boreholes, cesspools, and seepage pits that exceed 5,000 gallons of sewage per day must be closed as a Class V injection well under Chapter 331 of this title (relating to Underground Injection Control).

RULE §285.4 Facility Planning

- (a) Land planning and site evaluation. Property that will use an on-site sewage facility (OSSF) for sewage disposal shall be evaluated for overall site suitability. For property located on the Edwards Aquifer recharge zone, see §285.40 of this title (relating to OSSFs on the Recharge Zone of the Edwards Aquifer) for additional requirements. The following requirements apply to all sites where an OSSF may be located.
- (1) Residential lot sizing.
- (A) Platted or unplatted subdivisions served by a public water system. Subdivisions of single family dwellings platted or created after the effective date of this section, served by a public water supply and using individual OSSFs for sewage disposal, shall have lots of at least 1/2 acre.
- (B) Platted or unplatted subdivisions not served by a public water system. Subdivisions of single family dwellings platted or created after the effective date of this section, not served by a public water supply and using individual OSSFs, shall have lots of at least one acre.
- (C) A platted or unplatted subdivision where one tract is divided into four or fewer parts; where each tract is five acres or larger; and each tract is to be sold, given, or otherwise transferred to an individual who is related to the owner within the third degree by consanguinity or affinity, as determined under Texas Government Code, Chapter 573 is exempt from submitting planning materials required in this section.
- (2) Manufactured housing communities or multi-unit residential developments. The owners of manufactured housing communities or multi-unit residential developments that are served by an OSSF and rent or lease space shall submit a sewage disposal plan to the permitting authority for approval. The total anticipated sewage flow for the individual tract of land shall not exceed 5,000 gallons per day. The plan shall be prepared by a professional engineer or professional sanitarian. This plan is in addition to the requirements of subsection (c) of this section. (b) Approval of OSSF systems on existing small lots or tracts.
- (1) Existing small lots or tracts that do not meet the minimum lot size requirements under subsection (a)(1)(A) or (B) of this section, and were either subdivided before January 1, 1988, or had a site-specific sewage disposal plan approved between January 1, 1988, and the effective date of this section, are allowed to use OSSFs, but the OSSFs must comply with the requirements set forth in this Chapter.
- (2) The owner of a single family dwelling on an existing small lot or tract (property 1) may transport the wastewater from the dwelling to an OSSF at another location (property 2) provided that:
 - (A) both properties (properties 1 and 2) are owned by the same person;
- (B) the owner or owner's agent demonstrates that no OSSF authorized under these rules can be installed on the property which contains the single-family dwelling (property 1);
- (C) if property not owned by the owner of properties 1 and 2 must be crossed in transporting the sewage, the application includes all right-of-ways and permanent easements needed for the sewage conveyance lines; and

- (D) the application includes an affidavit indicating that the owner or the owner's agent recorded the information required by §285.3(b)(3) of this title (relating to General Requirements) on the real property deeds of both properties (properties 1 and 2). The deed recording shall state that the properties cannot be sold separately.
- (c) Review of subdivision or development plans. Persons proposing residential subdivisions, manufactured housing communities, multi-unit residential developments, business parks, or other similar structures that use OSSFs for sewage disposal shall submit planning materials for these developments to the permitting authority and receive approval prior to submitting an OSSF application.
- (1) The planning materials must be prepared by a professional engineer or professional sanitarian and must include:
 - (A) an overall site plan;
 - (B) a topographic map;
 - (C) a 100-year floodplain map;
 - (D) a soil survey;
 - (E) the locations of water wells;
 - (F) the locations of easements, as identified in §285.91(10) of this title (relating to Tables);
 - (G) a comprehensive drainage plan;
- (H) a complete report detailing the types of OSSFs to be considered and their compatibility with area-wide drainage and groundwater; and
- (I) other requirements, including Edwards Aquifer requirements that are pertinent to the proposed OSSF.
- (2) If the proposed development includes restaurants or buildings with food service establishments, the planning materials must show adequate land area for doubling the land needed for the treatment units. The designer may consider increasing the amount of land area for the treatment units beyond doubling the minimum required area.
- (3) The permitting authority will either approve or deny the planning materials, in writing, within 45 days of receipt.

Submittal Requirements for Planning Materials

- (a) Submittal of planning material. Planning materials required under this chapter shall be submitted by the owner, or owner's agent, to the permitting authority for review and approval according to this section. All planning materials shall comply with this chapter and shall be submitted according to §285.91(9) of this title (relating to Tables). A legal description of the property where an on-site sewage facility (OSSF) is to be installed must be included with the permit application. Additionally, a scale drawing of the OSSF, all structures served by the OSSF, and all items specified in §285.30(b) of this title (relating to Site Evaluation) and §285.91(10) of this title must be included with the permit application.
- (1) Planning materials prepared by an owner or installer. Either the owner or installer may prepare the planning materials for any proposed OSSF not requiring the preparation of plans according to paragraphs (2) or (3) of this subsection.
- (2) Planning materials prepared by a professional engineer or professional sanitarian. OSSF planning materials shall be prepared by a professional engineer or professional sanitarian (with appropriate seal, date, and signature) as follows, unless otherwise specified in this chapter:

- (A) any proposals for treatment or disposal that are not standard as described in Subchapter D of this chapter (relating to Planning, Construction, and Installation Standards for OSSFs) unless otherwise specified under §285.91(9) of this title;
- (B) any proposal for an OSSF to serve manufactured housing communities, recreational vehicle parks, or multi-unit residential developments where spaces are rented or leased;
- (C) all subdivision and development plans as required in §285.4(c) of this title (relating to Facility Planning);
 - (D) a proposal for multiple treatment and disposal systems on large tracts of land; or
 - (E) all applications for new OSSF construction within the Edwards Aquifer Recharge Zone.
- (3) Planning materials prepared by a professional engineer. OSSF planning materials shall be prepared by a professional engineer (with appropriate seal, date, and signature) as follows, unless otherwise specified in this chapter:
- (A) all proposals for non-standard treatment systems that require secondary treatment as detailed in Subchapter D of this chapter; or
- (B) verifications that precast concrete septic tanks conform to the requirements of §285.32(b)(1)(E)(i) of this title (relating to Criteria for Sewage Treatment Systems); or
- (C) designs demonstrating that the requirements of §285.31(c)(2) of this title (relating to Selection Criteria for Treatment and Disposal Systems) related to the regulated floodway have been met.
- (b) Review of planning materials.
- (1) Standard planning materials. All planning materials for standard treatment or disposal systems shall be reviewed by the permitting authority.
- (2) Non-standard planning materials. The executive director shall review and respond to initial plans for all non-standard planning material for any system described in §285.32(d) of this title and §285.33(d)(6) of this title (relating to Criteria for Effluent Disposal Systems) within ten calendar days of receipt of the planning materials. After favorable review by the executive director, the same non-standard system planning materials may be reviewed and approved by the authorized agent for different locations, provided the same site conditions exist for which the planning materials were developed.
- (3) Proprietary planning materials. Planning materials for proprietary treatment or disposal systems, as described in §285.32(c) or §285.33(c) of this title, shall be submitted to the executive director for review. The systems and the testing protocol shall be approved by the executive director before the systems can be installed in the state.

Cluster Systems

- (a) Cluster systems are not authorized under this chapter after the effective date of these rules. Cluster systems may be authorized under other chapters of this title including Chapter 331 of this title (relating to Underground Injection Control).
- (b) Existing cluster systems may be repaired or altered under this chapter. However, the alteration may not result in an increase in the volume of the permitted flow or change the nature of the permitted flow. Existing cluster systems may be required to be authorized under other chapters of this title when the system has to be expanded or altered in a manner that increases the volume or changes the nature of the permitted flow.

- (a) Maintenance contract requirements. Maintenance contract requirements for all on-site sewage facilities (OSSFs) are identified in §285.91(12) of this title (relating to Tables). The permit holder shall ensure that the OSSF is properly operated and maintained in accordance with this chapter. Homeowners who maintain their own systems are exempt from contract requirements, as provided in subsection (d)(4) of this section.
- (b) Maintenance provider.
- (1) Effective September 1, 2009, in order to perform maintenance on an OSSF, an individual must either be licensed by the TCEQ as a maintenance provider or registered by the TCEQ as a maintenance technician and employed by a licensed maintenance provider. Prior to September 1, 2009, in order to perform maintenance on an OSSF, an individual must be registered by the TCEQ as a maintenance provider.
- (2) Effective September 1, 2009, the maintenance provider will be responsible for fulfilling the requirements of the maintenance contract. The maintenance provider will be responsible for the work performed by registered maintenance technicians under their direct supervision. Prior to September 1, 2009, the maintenance company will be responsible for fulfilling the requirements of the maintenance contract.
- (3) Effective September 1, 2009, the maintenance provider must sign all maintenance reports. (c) Initial Two-Year Service Policy. The initial two-year service policy shall be effective for two years from the date the OSSF is first used. For a new single family dwelling, this date is the date of sale by the builder. For an existing single family dwelling this date is the date the notice of approval is issued by the permitting authority. The owner, or owner's agent shall provide the permitting authority with a copy of the signed initial two-year service policy before the system is approved for use. The initial service policy shall meet the minimum guidelines for maintenance contracts, as described in §285.7(d)(1)(A) (E) and the individual fulfilling the service policy shall be a maintenance provider or a maintenance technician working under the supervision of a maintenance provider.
- (d) Maintenance contracts. OSSFs required to have maintenance contracts are identified in §285.91(12) of this title.
 - (1) Contract provisions. The OSSF maintenance contract shall, at a minimum:
 - (A) list items that are covered by the contract;
- (B) specify a time frame in which the maintenance provider or maintenance technician will visit the property in response to a complaint by the property owner regarding the operation of the system;
- (C) specify the name of the maintenance provider who is responsible for fulfilling the terms of the maintenance contract;
- (D) identify the frequency of routine maintenance and the frequency of the required testing and reporting;
 - (E) identify who is responsible for maintaining the disinfection unit; and
- (F) indicate the business physical address and telephone number for the maintenance provider.
- (2) Contract submittals. Unless the owner maintains the system, as excepted by paragraph (4) of this subsection, a copy of the signed maintenance contract shall be provided by the owner to the permitting authority 30 days before the expiration of the initial two-year service policy. For

the time period after the initial two-year service policy, the owner is required to have a new maintenance contract signed and submitted to the permitting authority at least 30 days before the contract expires unless the owner maintains the system, as excepted by paragraph (4) of this subsection.

- (3) Amendments or terminations.
- (A) Effective September 1, 2009, if the maintenance provider discontinues the maintenance contract, the maintenance provider shall notify, in writing, the permitting authority, the manufacturer, and the owner at least 30 days before the date service will cease. Prior to September 1, 2009, if the maintenance company discontinues the maintenance contract, the maintenance company shall notify, in writing, the permitting authority, the manufacturer, and the owner at least 30 days before the date service will cease.
- (B) Effective September 1, 2009, if the owner discontinues the maintenance contract, the maintenance provider shall notify, in writing, the permitting authority and the manufacturer at least 30 days before the date service will cease. Prior to September 1, 2009, if the owner discontinues the maintenance contract, the maintenance company shall notify, in writing, the permitting authority and the manufacturer at least 30 days before the date service will cease.
- (C) Effective September 1, 2009, if a maintenance contract is discontinued or terminated, the owner shall contract with another maintenance provider and provide the permitting authority with a copy of the new signed maintenance contract no later than 30 days after termination, unless the owner meets the requirements of paragraph (4) of this subsection. Prior to September 1, 2009, if a maintenance contract is discontinued or terminated, the owner shall contract with another maintenance company and provide the permitting authority with a copy of the new signed maintenance contract no later than 30 days after termination, unless the owner meets the requirements of paragraph (4) of this subsection.
- (4) Exceptions to maintenance contract. At the end of the initial two-year service policy, the owner of an OSSF for a single family residence shall either maintain the system personally or obtain a new maintenance contract.
- (A) If the residence is sold before the end of the initial two-year service policy period, the terms of the initial service policy will apply to the new owner.
- (B) An owner may not maintain an OSSF under the provisions of this section for commercial, speculative residential, or multifamily property.
- (e) Testing and reporting. OSSFs that must be tested are identified in §285.91(12) of this title.
- (1) Effective September 1, 2009, the maintenance provider shall test and report for each system as required in §285.91(12) of this title. Prior to September 1, 2009, the maintenance company shall test and report for each system as required in §285.91(12) of this title. The report must:
- (A) include any responses to owner complaints; the results of the maintenance provider's findings as described in §285.90(3) of this title (relating to Figures) and the test results as required in §285.91(4) of this title, including procedures for the maintenance of the unit approved by the executive director; and
- (B) be submitted to the permitting authority and the owner within 14 days after the date the test is performed.
- (2) To provide the owner with a record of the maintenance check, the maintenance provider shall install a weather resistant tag, or some other form of weather resistant identification, on the system at the beginning of each maintenance contract. This identification shall:
 - (A) identify the maintenance provider;

- (B) list the telephone number of the maintenance provider;
- (C) specify the start date of the contract; and
- (D) be either punched or indelibly marked with the date the system was checked at the time of each maintenance check, including any maintenance check in response to owner complaints.
- (3) The number of required tests may be reduced to two per year for all systems having electronic monitoring and automatic telephone or radio access that will notify the maintenance provider of system or components failure and will monitor the amount of disinfection in the system. The maintenance provider shall be responsible for ensuring that the electronic monitoring and automatic telephone or radio access systems are working properly.
- (4) The owner of an OSSF for a single family residence who elects to maintain their unit through the exemption described in subsection (d)(4) of this section is not subject to testing and reporting requirements.
- (f) Replacement parts. The manufacturer of the installed on-site aerobic system shall make available to the homeowner all replacement parts for that aerobic system to any homeowner who elects to maintain the on-site aerobic system as identified in subsection (d)(4) of this section. The manufacturer shall also make replacement parts available to installers and maintenance providers. Failure to do so may result in removal of the manufacturer's product(s) from the list of approved systems.
- (g) Inspections by authorized agents or commission. An authorized agent or the commission may inspect an on-site sewage system using aerobic treatment at any time.

RULE §285.8 Multiple On-Site Sewage Facility (OSSF) Systems on One Large Tract of Land

- (a) The executive director may authorize the permitting authority to issue a permit for multiple treatment and disposal systems on a tract of land as an OSSF, instead of as a municipal wastewater treatment facility, if:
 - (1) the systems are located on a tract of land of 100 acres or more;
 - (2) the systems are used:
- (A) on a seasonal or intermittent basis, which means any combination of weekends (Friday through Sunday) plus 60 weekdays (Monday through Thursday) or less during a calendar year; and
- (B) the remainder of the year by employees, voluntary staff, or contractors performing work-related duties on the tract of land.
- (3) the anticipated combined flow, calculated using either actual water use data or the data from §285.91(3) of this title (relating to Tables), from all systems is less than 5,000 gallons per day (gpd) on an annual average basis (the arithmetic average of all daily flows from the preceding 12 consecutive calendar months);
- (4) the peak flow, calculated using either actual water use data or the data from §285.91(3) of this title, for each individual system is less than 5,000 gpd; and
- (5) the systems are used only for disposal of sewage produced on the tract of land where the systems are located.
- (b) To obtain an OSSF permit for multiple treatment and disposal systems, the owner or owner's agent must submit the following to the permitting authority:
- (1) an application on the form provided by the permitting authority;

- (2) all planning materials according to §285.5(a)(2) of this title (relating to Submittal Requirements for Planning Materials). The planning materials must include details on all existing systems, as well as any proposed new systems;
- (3) the results of a site evaluation, conducted according to §285.30 of this title (relating to Site Evaluation);
- (4) the location, types of systems, size of systems, and if permitted, information from the permit for all existing systems; and
- (5) the appropriate fee.
- (c) The permitting authority must submit the items listed in subsection (b) of this section to the executive director within five working days after receipt. The executive director shall review the materials submitted and shall determine if the systems may be permitted as an OSSF, the systems do not meet the requirements of this section, or the application is incomplete. The executive director shall provide the determination in writing to the owner or the owner's agent, and to the permitting authority, within 30 working days after receipt of the materials listed in subsection (b) of this section from the permitting authority.
- (d) Executive director determination.
- (1) If the executive director determines that the systems may be permitted as an OSSF, the permitting authority shall issue an authorization to construct for all new systems and a permit for existing systems. If the permitting authority issues an authorization to construct, all steps in §285.3(d) and (e) of this title (relating to General Requirements) must be followed before the system receives a notice of approval.
- (2) If the executive director determines that the systems do not meet the requirements of this section, the owner may be required to submit an application for either a permit under Chapters 205 or 305 of this title (relating to General Permits for Waste Discharges or Consolidated Permits, respectively).
- (e) In order to receive a notice of approval, all systems on the property, including the existing systems, must meet the requirements of this chapter.
- (f) The owner shall submit a report of the actual flow data to both the permitting authority and the executive director once a year in the month following the anniversary month of the receipt of the notice of approval. The reported flows shall be based on sewage flows measured by a totalizing meter installed at each individual system, water usage for the facilities served by the individual systems, or by other means approved by the executive director. The flows shall be recorded in a table by calendar month. The table shall give a continuous average of flows.
- (g) If, as a result of the submittal of the reports required in subsection (f) of this section, the executive director and the authorized agent determine that the systems no longer meet the requirements of this section, the owner shall either bring the systems into compliance with this section or submit an application for a permit under Chapter 205 or Chapter 305 of this title.

Delegation to Authorized Agents

⁽a) Responsibility of the authorized agent. An authorized agent is responsible for the proper implementation of this chapter in its area of jurisdiction.

⁽¹⁾ An authorized agent shall administer its on-site sewage facility (OSSF) program according to the OSSF order, ordinance, or resolution approved by the executive director.

- (2) An authorized agent shall enforce this chapter and Texas Health and Safety Code (THSC), Chapter 366.
- (b) Requirements and procedures.
- (1) Upon request from a local governmental entity, the executive director shall forward a description of the delegation process and provide a copy of the executive director's model order, ordinance, or resolution.
- (2) If the OSSF program is delegated to a municipality, the jurisdiction of the authorized agent will be limited to the municipality's incorporated area.
- (3) To receive delegation as an authorized agent, a local governmental entity shall draft an order, ordinance, or resolution that meets the requirements of this chapter and THSC, §366.032. The local governmental entity shall use the model order, ordinance, or resolution as a guide for developing its order, ordinance, or resolution.
- (4) If the local governmental entity proposes more stringent standards than those in this chapter, the local governmental entity shall submit the proposed order, ordinance, or resolution to the executive director for review and comment before publishing notice.
- (A) Each more stringent requirement shall be justified based on greater public health and safety protection. The written justification shall be submitted to the executive director with the draft order, ordinance, or resolution.
- (B) The executive director shall review the draft order, ordinance, or resolution and provide written comments to the local governmental entity within 30 days of receipt.
- (C) If the local governmental entity's draft order, ordinance, or resolution meets the requirements of this chapter, the executive director will notify the local governmental entity in writing to continue the process outlined in this subsection.
- (D) If the local governmental entity's draft order, ordinance, or resolution does not meet the requirements of this chapter, the executive director will not continue the review process until all requirements have been met. The executive director will notify the local governmental entity in writing of all deficiencies.
- (5) If the local governmental entity proposes using the model order, ordinance, or resolution without more stringent standards, or if the executive director has approved the draft order, ordinance, or resolution with more stringent standards, the local governmental entity shall hold a public meeting to discuss the proposed order, ordinance, or resolution.
- (A) The local governmental entity shall publish notice of a public meeting that will be held to discuss the adoption of the proposed order, ordinance, or resolution. The notice must be published in a regularly published newspaper of general circulation in the entity's area of jurisdiction.
 - (B) The public notice shall include the time, date, and location of the public meeting.
- (C) The public notice shall be published at least 72 hours before the public meeting, but not more than 30 days before the meeting.
- (6) The local governmental entity shall provide the executive director with the following:
- (A) a copy of the public notice as it appeared in the newspaper;
- (B) a publisher's affidavit from the newspaper in which the public notice was published;
- (C) a certified copy of the minutes of the meeting when the order, ordinance, or resolution was adopted; and
 - (D) a certified copy of the order, ordinance, or resolution that was passed by the entity.

- (7) Upon receiving the information listed in paragraph (6) of this subsection, the executive director shall have 30 days to review the materials to ensure the local governmental entity has complied with the requirements of this chapter and THSC, Chapter 366.
- (A) After the review has been completed and all the requirements have been met, the executive director shall sign the order approving delegation and notify the local governmental entity by mail.
- (B) If the executive director determines during the review that the materials do not comply with the requirements of this section, the executive director will issue a letter to the local governmental entity detailing the deficiencies.
- (8) The local governmental entity's order, ordinance, or resolution shall be effective on the date the order approving delegation is signed by the executive director.
- (9) Any appeal of the executive director's decision shall be done according to §50.39 of this title (relating to Motion for Reconsideration).
- (c) Amendments to existing orders, ordinances, or resolutions.
- (1) To ensure that the authorized agent's program is consistent with current commission rules, the executive director may require periodic amendments of OSSF orders, ordinances, or resolutions.
- (2) An authorized agent may initiate an amendment. The authorized agent shall use the procedures in subsection (b) of this section.
- (3) The amendment shall be effective on the date the amendment is approved by the executive director.
- (d) Relinquishment of delegated authority by authorized agent.
- (1) When an authorized agent decides to relinquish authority to regulate OSSFs, the following shall occur:
- (A) the authorized agent shall inform the executive director by certified mail at least 30 days before publishing notice of intent to relinquish authority;
- (B) the authorized agent shall hold a public meeting to discuss its intent to relinquish the delegated authority;
- (i) the authorized agent shall publish notice of a public meeting that will be held to discuss its intent to relinquish the delegated authority. The notice must be published in a regularly published newspaper of general circulation in the entity's area of jurisdiction;
 - (ii) the public notice shall include the time, date, and location of the public meeting;
- (iii) the public notice shall be published at least 72 hours before the public meeting, but not more than 30 days before the meeting;
- (C) the authorized agent must, either at the meeting discussed in subparagraph (B) of this paragraph, or at another meeting held within 30 days after the first meeting, formally decide whether to repeal the order, ordinance, or resolution; and
- (D) the authorized agent shall forward to the executive director copies of the public notice, a publisher's affidavit of public notice, and a certified copy of the minutes of the meeting in which the authorized agent formally acted.
- (2) Before the executive director will process a relinquishment order, the authorized agent and the executive director shall determine the exact date the authorized agent shall surrender its delegated authority. Until that date, the authorized agent will retain all authority and responsibility for the delegated program.
- (3) The executive director shall process the request for relinquishment within 30 days of receipt of the copies of documentation required in paragraph (1)(D) of this subsection. After

processing the request for relinquishment, the executive director will issue an order and shall assume responsibility for the OSSF program.

- (4) On or after the date determined by the authorized agent and the executive director, the authorized agent shall repeal it's order, ordinance, or resolution. Within ten days after the authorized agent repeals it's order, ordinance, or resolution, the authorized agent shall forward a certified copy of the repeal to the executive director.
- (5) Authorized agents who relinquish their OSSF authority may be subject to fees according to §285.14 of this title (relating to Charge-back Fee) after the date that delegation has been relinquished, unless the authorized agent has relinquished its OSSF authority due to a material change in this chapter.

RULE §285.11 General Requirements

- (a) General Administrative Requirements for Authorized Agents. On-site sewage facility (OSSF) permitting, construction, and inspection requirements are in §285.3 of this title (relating to General Requirements).
- (b) Fees. The OSSF permit and inspection fees will be set by the authorized agent. Additionally, a fee of \$10 shall be assessed for each OSSF permit for the commission as required in the Texas Health and Safety Code, Chapter 367.
- (c) Complaints. The authorized agent shall investigate all complaints within 30 days after receipt. After completing the investigation, the authorized agent shall take appropriate and timely action according to §285.71 of this title (relating to Authorized Agent Enforcement of OSSFs).
- (d) Appeals. Appeals of an authorized agent's decision will be made through the appeal procedures stated in the authorized agent's order, ordinance, or resolution.
- (e) Authorized Agents Reporting Requirements.
- (1) The authorized agent shall notify the executive director, in writing, of any change of the designated representative within 30 days after the date of the change.
- (2) Each authorized agent shall provide to the executive director an OSSF monthly activity report on the form provided by the executive director, within ten days after the end of the month.

RULE §285.12 Review of Locally Administered Programs

- (a) Not more than once a year, the executive director shall review an authorized agent's program for compliance with requirements established by Texas Health and Safety Code, Chapter 366; this chapter; and the order, ordinance, or resolution adopted by the authorized agent.
- (1) During the review the executive director shall:
- (A) evaluate the authorized agent's:
- (i) administrative processes;
- (ii) planning material review processes;
- (iii) permitting processes;
- (iv) inspection processes; and

- (v) complaint resolution processes;
- (B) conduct an interview with the authorized agent's representative, to present the results of the executive director's review.
- (2) After the executive director completes the review, the executive director shall:
 - (A) prepare a written report of the executive director's findings; and
- (B) forward a copy of the report to the authorized agent by certified mail within 60 days after completing the review.
- (b) If as a result of the executive director's review the executive director determines that the authorized agent's program is deficient, the authorized agent must respond in writing to the executive director within 45 days after the date of the executive director's report with a plan to address all deficiencies noted during the review. The executive director shall offer assistance to the authorized agent including providing training to the authorized agent's designated representative. Additionally, if the authorized agent's program is:
- (1) deficient because it does not consistently provide required documentation of the permitting, inspection, and compliance investigation processes the executive director shall review the authorized agent's response and determine if the response is adequate. If the response is adequate, the executive director shall not take further action. If the authorized agent's response is not adequate, or the authorized agent fails to respond, the executive director shall continue to work with the authorized agent until the deficiencies are resolved by making contact with the authorized agent through additional letters or by telephone;
- (2) deficient because it does not consistently enforce the permitting, planning, construction, operation, and maintenance of on-site sewage facility systems, the executive director shall review the authorized agent's response and determine if adequate measures will be taken to correct the deficiencies. If the response is adequate, the executive director will schedule another review of the authorized agent's program one year after the first review to verify that the deficiencies have been corrected. If the authorized agent's response is not adequate, the authorized agent fails to respond, or the executive director's next annual review determines that the authorized agent's program has the same deficiencies as noted during the previous review, the executive director will begin the process of revoking the authorized agent's delegated authority under §285.13 of this title (relating to Revocation of Authorized Agent Delegation); or
- (3) endangering human health or safety, the executive director will begin the process of revoking the authorized agent's delegated authority under §285.13 of this title.

Revocation of Authorized Agent Delegation

⁽a) An authorized agent's on-site sewage facility (OSSF) order, ordinance, or resolution may be revoked by order of the commission, after notice and an opportunity for a hearing, for the authorized agent's failure to implement, administer, or enforce Texas Health and Safety Code, this chapter, or its order, ordinance, or resolution.

⁽b) If the executive director determines that cause exists for revocation, the executive director shall:

⁽¹⁾ meet with the authorized agent's county judge, mayor, general manager, or chairman of the board, or other authorized individual, to discuss the report of the executive director's findings, the authorized agent's response to the findings, and the possible revocation; and

- (2) prepare a letter documenting the meeting in paragraph (1) of this subsection and forward it to the authorized agent within ten days after the meeting.
- (c) The authorized agent shall respond to the executive director's letter in subsection (b)(2) of this section in writing within 90 days after the date of the executive director's letter.
- (d) If the executive director determines from the authorized agent's response that sufficient action will be taken to consistently enforce the OSSF program, the executive director will:
- (1) respond to the authorized agent that the revocation process will be discontinued; and
- (2) schedule another review of the authorized agent's program one year after the first review to verify that the authorized agent is consistently enforcing the OSSF program.
- (e) If the executive director determines from the authorized agent's response that insufficient action will be taken, the executive director will:
- (1) file a petition with the commission according to Chapter 70 of this title (relating to Enforcement) seeking revocation;
- (2) initiate the hearing process with SOAH according to Chapter 80 of this title (relating to Contested Case Hearings);
- (3) publish notice of a public hearing that will be held to review the commission's possible revocation of the delegated authority. The notice must be published in a regularly published newspaper of general circulation in the local governmental entity's area of jurisdiction and shall:
 - (A) include the time, date, and location of the public hearing; and
 - (B) be published at least 20 days before the public hearing; and
- (4) hold a public hearing to review possible revocation of the delegated authority.
- (f) An authorized agent may consent to the revocation of its OSSF delegation in writing before the public hearing. If the authorized agent consents to the revocation, the commission may revoke the authorized agent's delegated authority without a public hearing.
- (g) After an opportunity for a hearing, the commission may:
- (1) issue an order revoking the authorized agent's delegation, which may include a charge-back fee:
- (2) issue an order requiring the authorized agent to take certain action or actions in order to retain delegation; or
- (3) take no action.
- (h) If the authorized agent's delegation is revoked, the executive director shall assume responsibility for the OSSF program in the former authorized agent's jurisdiction. The executive director shall implement the program on the date of the revocation.
- (i) An authorized agent that has had its OSSF authority revoked may be subject to charge-back fees according to §285.14 of this title (relating to Charge-back Fee).

RULE §285.14 Charge-back Fee

(a) Under Texas Health and Safety Code, §366.059, the commission may assess a reasonable and appropriate charge-back fee, not to exceed \$500 per permit, to local governmental entities that either have repealed an on-site sewage facility (OSSF) order, ordinance, or resolution, or have had their delegation revoked by the commission according to §285.13 of this title (relating to Revocation of Authorized Agent Delegation). The charge-back fee will be assessed for each OSSF permit issued within that local governmental entity's area of jurisdiction. The amount of

the charge-back fee will be based on the executive director's actual cost of issuing an OSSF permit in that jurisdiction. The executive director's actual cost will be based on the type and number of OSSFs typically installed and inspected in the local governmental entity's jurisdiction, along with expected travel expenses for the executive director.

- (1) If a local governmental entity repeals its OSSF order, ordinance, or resolution or the commission revokes a local governmental entity's delegation and the local governmental entity agrees to the amount of the charge-back fee, the executive director will recommend the commission approve the charge-back fee. In order to have legal effect as an order of the commission, the charge-back fee must be approved and ordered by the commission. The commission order must include:
- (A) the type of OSSFs typically installed and inspected in the local governmental entity's jurisdiction;
- (B) the number of OSSFs installed in the local governmental entity's jurisdiction over the preceding five years;
 - (C) the distance the county courthouse or city hall is from the nearest agency regional office;
 - (D) the current mileage rate set by the Comptroller of the State of Texas; and
 - (E) the amount of the charge-back fee.
- (2) If a local governmental entity repeals its OSSF order, ordinance, or resolution or the commission revokes a local governmental entity's delegation and the local governmental entity does not agree to the amount of the charge-back fee, the commission will refer the matter to SOAH for a contested case hearing to determine the charge-back fee, according to Chapter 80 of this title (relating to Contested Case Hearings).
- (b) The executive director will bill the local governmental entities for charge-back fees no more frequently than quarterly and no less than annually. Payment of charge-back fees is due within 30 days from the invoice date. Late payments are subject to penalties and interest according to Chapter 12 of this title (relating to Payment of Fees).

RULE §285.20

General Requirements

- (a) General Administrative Requirements. OSSF permitting, construction, and inspection requirements are in §285.3 of this title (relating to General Requirements).
- (b) Complaints. The executive director shall investigate all complaints within 30 days after receipt. After completing the investigation, the executive director shall take appropriate and timely action according to §285.70 of this title (relating to Duties of Owners With Malfunctioning OSSFs).
- (c) Appeals. All appeals under this subchapter shall be sent in writing to the director of the appropriate regional office.

Fees

RULE §285.21

- (a) The application fee for an on-site sewage facility (OSSF) permit is:
- (1) \$200 for an OSSF serving a single family dwelling; or
- (2) \$400 for all other types of OSSFs.

- (b) A fee of \$10 shall also be collected for each OSSF permit for the commission as required by the Texas Health and Safety Code, Chapter 367.
- (c) The fees are payable when the owner, or owner's agent, applies to the executive director for an OSSF permit. The fee shall be submitted to the appropriate regional office and shall be paid by a money order or check. Payments shall be made payable to the Texas Commission on Environmental Quality.
- (d) The re-inspection fee shall be equal to one-half of the permit fee that was in effect at the time the original application was submitted to the regional office.
- (e) Refunds of the application fee shall not be granted.

RULE §285.30 Site Evaluation

- (a) General Requirement. To document the soil and site conditions, a complete site evaluation shall be performed by either a site evaluator or a professional engineer on every tract of land where an OSSF will be installed. A report prepared by either the site evaluator or the professional engineer providing the site evaluation criteria in subsection (b) of this section shall be submitted with the planning materials.
- (b) Site evaluation criteria. All aspects of the site evaluation shall be performed by either a site evaluator or a professional engineer according to this section. The information obtained during the site evaluation shall be used to determine the type and size of the OSSF.
- (1) Soil analysis. The site evaluator or the professional engineer shall either drill two soil borings or excavate two backhoe pits at opposite ends of the proposed disposal area to determine the characteristics of the soil. In areas of high soil variability, the permitting authority may require additional borings or backhoe pits. The borings or backhoe pits shall either be excavated to a depth of two feet below the adopted excavation of the disposal area, or to a restrictive horizon, whichever is less. The location of all borings or backhoe pits shall be clearly indicated on the site drawing required in §285.5(a) of this title (relating to Submittal Requirements for Planning Materials).
- (A) Soil texture analysis. A general texture analysis shall be performed to identify the classification of the soil. The different soils in each class are provided in §285.91(6) of this title (relating to Tables).
 - (i) Soil Class Ia. This class includes sandy textured soils that contain more than 30% gravel.
- (ii) Soil Class Ib. This class includes sand and loamy sand soils that contain less than or equal to 30% gravel.
 - (iii) Soil Class II. This class includes sandy loam and loam soils.
- (iv) Soil Class III. This class includes silt, silt loam, silty clay loam, clay loam, sandy clay loam, and sandy clay soils.
 - (v) Soil Class IV. This class includes silty clay and clay soils.
- (B) Gravel analysis. Class II or Class III soils containing gravel shall be further evaluated by either a site evaluator or a professional engineer by using a sieve analysis to determine the percentage of gravel by volume and the size of the gravel as indicated in §285.91(5) of this title.
- (C) Restrictive horizons analysis. The soils within the borings or backhoe pits shall be analyzed by either a site evaluator or a professional engineer to determine if a restrictive horizon exists. Clay subsoils, rock, and plugged laminar soils are considered restrictive horizons.

Restrictive horizons are recognized by an abrupt change in texture from a sandy or loamy surface horizon to:

- (i) a clayey subsoil which an auger will not penetrate; or
- (ii) rock-like material which an auger will not penetrate.
- (2) Groundwater evaluation. The soil profile shall be examined by either a site evaluator or a professional engineer to determine if there are indications of groundwater within 24 inches of the bottom of the excavation.
- (A) If the designated representative and the site evaluator or the professional engineer disagree on the presence of groundwater, the designated representative shall verify groundwater information using the Natural Resources Conservation Service (NRCS) soil survey for that county, if it is available.
- (B) If the designated representative or the site evaluator or the professional engineer disagree with the NRCS soil survey, or if an NRCS soil survey does not exist for that county, the owner has the option to retain a certified professional soil scientist to evaluate the presence of groundwater and present that information to the designated representative for a final decision.
- (3) Surface drainage analysis.
- (A) Topography. The slope of each tract of land where an OSSF will be installed, areas of poor drainage such as depressions, and areas of complex slope patterns where slopes are dissected by gullies and ravines shall be determined. All slope patterns shall be clearly indicated on the site drawing, as required in §285.5(a) of this title.
- (B) Flood hazard. The 100-year floodplain for each tract of land where an OSSF will be installed shall be determined from either Federal Emergency Management Agency (FEMA) maps or from a flood study prepared by a professional engineer when FEMA maps are not available. The 100-year flood boundaries shall be clearly indicated on the site drawing, as required in §285.5(a) of this title. The drawing(s) shall also indicate if the 100-year floodplain does not exist within the tract.
- (4) Separation requirements. All features in the area where the OSSF is to be installed that could be contaminated by the OSSF or could prevent the proper operation of the system shall be identified during the site evaluation. The separation requirements are in §285.91(10) of this title. All features and separation distances shall be clearly indicated on the site drawing, as required in §285.5(a) of this title.

RULE §285.31 Selection Criteria for Treatment and Disposal Systems

- (a) General Requirement. The type and size of an OSSF shall be determined on the basis of the soil and site information developed according to §285.30 of this title (relating to Site Evaluation).
- (b) Suitability. A standard subsurface absorption system may be used if all the soil and site criteria are determined to be suitable under §285.91(5) of this title (relating to Tables). If one or more of the soil and site criteria categories are determined to be unsuitable, a standard subsurface absorption system cannot be used except as noted in §285.91(5) of this title. If it is determined that a standard subsurface absorption system cannot be used, either a proprietary or a non-standard system may be used, provided all soil and site criteria for that system can be met as required in §285.91(13) of this title.
- (c) Surface drainage criteria.

- (1) Topography. Uniform slopes under 30% are suitable for standard subsurface absorption systems. If the slope is less than 2%, steps shall be taken to ensure there is adequate surface drainage over any subsurface disposal field. The excavation for a standard subsurface absorption system shall be parallel to the contour of the ground.
- (2) Flood hazard. Any potential OSSF site within a 100-year floodplain is subject to special planning requirements. The OSSF shall be located so that a flood will not damage the OSSF during a flood event, resulting in contamination of the environment. Planning materials shall indicate how tank flotation is eliminated. Additionally, if the site is within the regulated floodway, a professional engineer shall demonstrate that:
 - (A) the system shall not increase the height of the flood;
- (B) all components, with the exception of risers, chlorinators, cleanouts, sprinklers, and inspection ports, shall be completely buried without adding fill; and
- (C) non-buried components (e.g. alarms, junction boxes, and compressors) shall be elevated above the 100-year flood elevation.
- (d) Separation requirements. OSSFs shall be separated from features, in the area where the OSSF is to be installed, that could be contaminated by the OSSF or could prevent the proper operation of the system. The separation requirements are in §285.91(10) of this title.

Criteria for Sewage Treatment Systems

- (a) Pipe from building to treatment system.
- (1) The pipe from the sewer stub out to the treatment system shall be constructed of cast iron, ductile iron, polyvinyl chloride (PVC) Schedule 40, standard dimension ratio (SDR) 26 or other material approved by the executive director.
- (2) The pipe shall be watertight.
- (3) The slope of the pipe shall be no less than 1/8 inch fall per foot of pipe.
- (4) The sewer stub out should be as shallow as possible to facilitate gravity flow.
- (5) A two-way cleanout plug must be provided between the sewer stub out and the treatment tank. Only sanitary type fittings constructed of PVC Schedule 40 or SDR 26 shall be used on this section of the sewer. An additional cleanout plug shall be provided every 100 feet on long runs of pipe and within five feet of 90 degree bends.
- (6) Additional cleanout plugs shall be of the single sanitary type.
- (7) The pipe shall have a minimum inside diameter of three inches.
- (8) Pipe that crosses drainage easements shall be sleeved with American Society for Testing and Materials (ASTM) Schedule 40 pipe; the pipes shall be buried at least one foot below the surface, or buried less than one foot and encased in concrete; the outside pipe shall have locater tape attached to the pipe; and markers shall be placed at the easement boundaries to indicate the location of the pipe crossing. Crossings shall be designed and constructed in a manner that protects the pipe and the drainage way from erosion.
- (b) Standard treatment systems.
- (1) Septic tanks. A septic tank shall meet the following requirements.
- (A) Tank volume. The liquid volume of a septic tank, measured from the bottom of the outlet, shall not be less than established in §285.91(2) of this title (relating to Tables). Additionally, the liquid depth of the tank shall not be less than 30 inches.

- (B) Inlet and outlet devices. The flowline of the tank's inlet device in the first compartment of a two-compartment tank, or in the first tank in a series of tanks, shall be at least three inches higher than the flowline of the outlet device. For a configuration of the tank and inlet and outlet devices, see §285.90(6) and (7) of this title (relating to Figures). The inlet devices shall be "T" branch fittings, constructed baffles or other structures or fittings approved by the executive director. The outlet devices shall use a "T" unless an executive director approved fitting is installed on the outlet. All inlet and outlet devices shall be installed water tight to the septic tank walls and shall be a minimum of three inches in diameter.
- (C) Baffles and series tanks. All septic tanks shall be divided into two or three compartments by the use of baffles or by connecting two or more tanks in a series.
- (i) Baffled tanks. In a baffled tank, the baffle shall be located so that one half to two thirds of the total tank volume is located in the first compartment. Baffles shall be constructed the full width and height of the tank with a gap between the top of the baffle and the tank top. The baffle shall have an opening located below the liquid level of the tank at a depth between 25% and 50% of the liquid level. The opening may be a slot or hole. If a "T" is fitted to the slot or hole, the inlet to the fitting shall be at the depth stated in this paragraph. See §285.90(6) of this title for details. Any metal structures, fittings, or fastenings shall be stainless steel.
- (ii) Series tanks. Two or more tanks shall be arranged in a series to attain the required liquid volume. The first tank in a two-tank system shall contain at least one half to two thirds the required volume. The first tank in a three-tank system shall contain at least one-third of the total required volume, but no less than 500 gallons. The first tank in a four or more tank system shall contain no less than 500 gallons, and the last tank in a four or more tank system shall contain no more than one third of the total required volume. Interconnecting inlet and outlet devices may be installed at the same elevation for multiple tank installations.
- (D) Inspection or cleanout ports. All septic tanks shall have inspection or cleanout ports located on the tank top over the inlet and outlet devices. Each inspection or cleanout port shall be offset to allow for pumping of the tank. The ports may be configured in any manner as long as the smallest dimension of the opening is at least 12 inches, and is large enough to provide for maintenance and for equipment removal. Septic tanks buried more than 12 inches below the ground surface shall have risers over the port openings. The risers shall extend from the tank surface to no more than six inches below the ground. The risers shall be sealed to the tank. The risers shall have inside diameters which are equal to or larger than the inspection or cleanout ports. The risers shall be fitted with removable watertight caps and prevent unauthorized access.
- (E) Septic tank design and construction materials. The septic tank shall be of sturdy, water-tight construction. The tank shall be designed and constructed so that all joints, seams, component parts, and fittings prevent groundwater from entering the tank, and prevent wastewater from exiting the tank, except through designed inlet and outlet openings. Materials used shall be steel-reinforced poured-in-place concrete, steel-reinforced precast concrete, fiberglass, reinforced plastic polyethylene, or other materials approved by the executive director. Metal septic tanks are prohibited. The septic tank shall be structurally designed to resist buckling from internal hydraulic loading and exterior loading caused by earth fill and additional surface loads. Tanks exhibiting deflections, leaks, or structural defects shall not be used. Sweating at construction joints is acceptable on concrete tanks.
- (i) Precast concrete tanks. In addition to the general requirements in this subparagraph, precast concrete tanks shall conform to requirements in the Materials and Manufacture Section and the Structural Design Requirements Section of ASTM Designation: C 1227, Standard

Specification for Precast Concrete Septic Tanks (2000) or under any other standards approved by the executive director. A professional engineer shall verify in writing that the manufacturer is in compliance with ASTM Standard C 1227. This verification shall be submitted to the permitting authority from the tank manufacturer. If this verification has not been previously submitted or accepted by the permitting authority, a new verification shall be completed within 30 days of the effective date of this section.

- (ii) Fiberglass and plastic polyethylene tank specifications.
- (I) The tank shall be fabricated to perform its intended function when installed. The tank shall not be adversely affected by normal vibration, shock, climate conditions, nor typical household chemicals. The tank shall be free of rough or sharp edges that would interfere with installation or service of the tank.
- (II) Full or empty tanks shall not collapse or rupture when subjected to earth and hydrostatic pressures.
- (iii) Poured-in-place concrete tanks. Concrete tanks shall be structurally sound and water-tight. The concrete tank shall be designed by a professional engineer.
- (iv) Tank manufacturer specifications. All precast or prefabricated tanks shall be clearly and permanently marked, tagged, or stamped with the manufacturer's name, address, and tank capacity. The identification shall be near the level of the outlet and be clearly visible. Additionally, the direction of flow into and out of the tank shall be indicated by arrows or other identification, and shall be clearly marked at the inlet and outlet.
- (F) Installation of tanks. For gravity disposal systems, septic tanks must be installed with at least a 12 inch drop in elevation from the bottom of the outlet pipe to the bottom of the disposal area. A minimum of four inches of sand, sandy loam, clay loam, or pea gravel, free of rock larger than 1/2 inch in diameter, shall be placed under and around all tanks, except poured-in-place concrete tanks. Unless otherwise approved by the permitting authority, tank excavations shall be left open until they have been inspected by the permitting authority. Tank excavations must be backfilled with soil or pea gravel that is free of rock larger than 1/2 inch in diameter. Class IV soils and gravel larger than one-half inch in diameter are not acceptable for use as backfill material. If the top of a septic tank extends above the ground surface, soil may be mounded over the tank to maintain slope to the drainfield.
- (G) Pretreatment (Trash) tanks. If an aerobic treatment unit does not prevent plastic and other non-digestible sewage from interfering with aeration lines and diffusers, the executive director may require the use of a pretreatment tank. All pretreatment tanks shall meet all applicable structural and fitting requirements of this section.
- (H) Leak Testing. At the discretion of the permitting authority, leak testing using water filled to the inside level of the tank lid or to the top of the tank riser(s) may be required.
- (2) Intermittent sand filters. A typical layout and cross-section of an intermittent sand filter is presented in §285.90(8) of this title. Requirements for intermittent sand filters are as follows.
- (A) Sand media specifications. Sand filter media must meet ASTM C-33 specifications as outlined in §285.91(11) of this title.
 - (B) Loading rate. The loading rate shall not exceed 1.2 gallons per day per square foot.
- (C) Surface area. The minimum surface area shall be calculated using the formula:
- $Q/1.2=Surface\ Area\ (Square\ Feet),\ where\ Q$ is the wastewater flow in gallons per day.
 - (D) Thickness of sand media. There shall be a minimum of 24 inches of sand media.

- (E) Filter bed containment. The filter bed containment shall be an impervious lined pit or tank. Liners shall meet the specifications detailed in §285.33(b)(2)(A) of this title (relating to Criteria for Effluent Disposal Systems).
- (F) Underdrains. For gravity discharge of effluent to a drainfield, there shall be a three inch layer of pea gravel over a six inch layer of 0.75 inch gravel, that contains the underdrain collection pipe. When pumpwells are to be used to pump the effluent from the underdrain to the drainfield, they must be constructed of concrete or plastic sewer pipe. The pumpwell must contain a sufficient number of holes so that effluent can flow from the gravel void space as rapidly as the effluent is pumped out of the pumpwell to the drainfield. Refer to §285.90(9) of this title.
- (c) Proprietary treatment systems. This subsection does not apply to proprietary septic tanks described in subsection (b)(1) of this section.
- (1) Tank sizing. Proprietary treatment systems that serve single family residences, combined flows from single family residences, or multi-unit residential developments shall be designed using Table II in §285.91(2) of this title unless there is an equalization tank preceding the aerobic treatment unit. If there is an equalization tank preceding the aerobic treatment unit, the equalization tank shall meet the requirements set forth in §285.34(b)(4) of this title (relating to Other Requirements) and the aerobic treatment units can be sized using the wastewater flows in Table III in §285.91(3) of this title. Proprietary Treatment systems for non-residential facilities shall be sized using the wastewater flows in Table III in §285.91(3) of this title. Leak testing shall be performed in accordance with subsection (b)(1)(H) of this section.
- (2) Installation. Proprietary treatment systems shall be installed according to this subchapter. If the manufacturer has installation specifications that are more stringent than given in this subchapter, the manufacturer shall submit these specifications to the executive director for review. If approved by the executive director, the treatment systems may be installed according to these more stringent specifications. Any subsequent changes to these manufacturer's installation specifications must be approved by the executive director before installation. Inspection, cleanout ports, or maintenance ports shall have risers installed according to the riser installation provisions in subsection (b)(1)(D) of this section. Tank excavations shall be backfilled according to the backfill provisions in subsection (b)(1)(F) of this section. At the discretion of the permitting authority, leak testing using water filled to the inside level of the tank lid or to the top of the riser(s) may be required.
- (3) System maintenance. Ongoing maintenance contracts are required for all proprietary treatment systems except those systems maintained by homeowners under the provisions of \$285.7(d)(4) of this title (relating to Maintenance Requirements). The maintenance contract shall satisfy \$285.7(d) of this title.
- (4) Electrical wiring. Electrical wiring for proprietary systems shall be according to §285.34(c) of this title.
- (5) Approval of proprietary treatment systems. Proprietary treatment systems must be approved by the executive director prior to their installation and use. Approval of proprietary treatment systems shall follow the procedures found in this section. After the effective date of these rules, only systems tested according to subparagraph (A) or (B) of this paragraph will be placed on the list of approved systems. The list may be obtained from the executive director. All systems on the list of approved systems on the effective date of these rules shall continue to be listed subject to the retesting requirements in paragraph (6) of this Cont'd...

- (a) General requirements.
- (1) All disposal systems in this section shall have an approved treatment system as specified in §285.32(b) (d) of this title (relating to Criteria for Sewage Treatment Systems).
- (2) All criteria in this section shall be met before the permitting authority issues an authorization to construct.
- (3) The pipe between all treatment tanks and the pipe from the final treatment tank to a gravity disposal system shall be a minimum of three inches in diameter and be American Society for Testing and Materials (ASTM) 3034, Standard dimension ratio (SDR) 35 polyvinyl chloride (PVC) pipe or a pipe with an equivalent or stronger pipe stiffness at a 5% deflection. The pipe must maintain a continuous fall to the disposal system.
- (4) The pipe from the final treatment tank to a gravity disposal system shall be a minimum of five feet in length.
- (5) Except for drip irrigation tubing, pipe under internal pressure within any part of an on-site sewage facility system shall meet the minimum requirements of ASTM Schedule 40.
- (6) Pipe that crosses drainage easements shall be sleeved with ASTM Schedule 40 pipe; the pipes shall be buried at least one foot below the surface, or buried less than one foot and encased in concrete; the outside pipe shall have locater tape attached to the pipe; and markers shall be placed at the easement boundaries to indicate the location of the pipe crossing. Crossings shall be designed and constructed in a manner that protects the pipe and the drainage way from erosion.
- (b) Standard disposal systems. Acceptable standard disposal methods shall consist of a drainfield to disperse the effluent either into adjacent soil (absorptive) or into the surrounding air through evapotranspiration (evaporation and transpiration).
- (1) Absorptive drainfield. An absorptive drainfield shall only be used in suitable soil. There shall be two feet of suitable soil from the bottom of the excavation to either a restrictive horizon or to groundwater.
- (A) Excavation. The excavation must be made in suitable soils as described in §285.31(b) of this title (relating to Selection Criteria for Treatment and Disposal Systems).
- (i) The excavation shall be at least 18 inches deep but shall not exceed a depth of either three feet or six inches below the soil freeze depth, whichever is deeper. Single excavations shall not exceed 150 feet.
- (ii) In areas of the state where annual precipitation is less than 26 inches per year (as identified in the Climatic Atlas of Texas, (1983) published by the Texas Department of Water Resources or other standards approved by the executive director), the maximum permissible excavation depth shall be five feet.
- (iii) Multiple excavations must be separated horizontally by at least three feet of undisturbed soil. The sidewalls and bottom of the excavation must be scarified as needed. When there are multiple excavations, it is recommended that the ends be looped together.
 - (iv) The bottom of the excavation shall be not less than 18 inches in width.
- (v) The bottom of the excavation shall be level to within one inch over each 25 feet of excavation or within three inches over the entire excavation, whichever is less.
- (vi) If the borings or backhoe pits excavated during the site evaluation encounter a rock horizon and the site evaluation shows that there is both suitable soil from the bottom of the rock horizon to two feet below the bottom of the proposed excavation and no groundwater anywhere

within two feet of the bottom of the proposed excavation, a standard subsurface disposal system may be used, providing the following are met.

- (I) The depth of the excavation shall comply with clause (i) of this subparagraph.
- (II) The rock horizon shall be at least six inches above the bottom of the excavation.
- (III) Surface runoff shall be prevented from flowing over the disposal area.
- (IV) Subsurface flow along the top of the rock horizon shall be prevented from flowing into the excavation.
 - (V) The sidewall area will not be counted toward the required absorptive area.
- (VI) The formulas in clause (vii)(I) (III) of this subparagraph shall be adjusted so that no credit is given for sidewall area.
- (VII) No single pipe drainfields on sloping ground as shown in §285.90(5) of this title (relating to Figures) or no systems using serial loading shall be used.
- (vii) The size of the excavation shall be calculated using data from §285.91(1) and (3) of this title (relating to Tables). The soil application rate is based on the most restrictive horizon along the media, or within two feet below the bottom of the excavation. The formula A = Q/Ra shall be used to determine the total absorptive area where:

Attached Graphic

(I) The absorptive area shall be calculated by adding the bottom area (L x W) of the excavation to the total absorptive area along the excavated perimeter 2(L+W), (in feet) multiplied by one foot.

Attached Graphic

(II) The length of the excavation may be determined as follows when the area and width are known.

Attached Graphic

(III) For excavations three feet wide or less, use the following formula, or §285.91(8) of this title to determine L.

Attached Graphic

- (B) Media. The media shall consist of clean, washed and graded gravel, broken concrete, rock, crushed stone, chipped tires, or similar aggregate that is generally one uniform size and approved by the executive director. The size of the media must range from 0.75 2.0 inches as measured along its greatest dimension except as noted in clause (i) of this subparagraph.
 - (i) If chipped tires are used:
- (I) a geotextile fabric heavier than specified in subparagraph (E) of this paragraph must be used; and
- (II) the size of the chipped tires must not exceed three inches as measured along their greatest dimension.
 - (ii) Soft media such as oyster shell and soft limestone shall not be used.

- (C) Drainline. The drainline shall be constructed of perforated distribution pipe and fittings in compliance with any one of the following specifications:
 - (i) three- or four-inch diameter PVC pipe with an SDR of 35 or stronger;
 - (ii) four-inch diameter corrugated polyethylene, ASTM F405 in rigid ten foot joints;
 - (iii) three- or four-inch diameter polyethylene smoothwall, ASTM F810;
 - (iv) three- or four-inch diameter PVC ASTM D2729 pipe;
- (v) three- or four-inch diameter polyethylene ASTM F892 corrugated pipe with a smoothwall interior and fittings; or
 - (vi) any other pipe approved by the executive director.
- (D) Drainline installation requirements. The drainline shall be placed in the media with at least six inches of media between the bottom of the excavation and the bottom of the drainline. The drainline shall be completely covered by the media and the drainline perforations shall be below the horizontal center line of the pipe. For typical drainfield configurations, see §285.90(5) of this title. For excavations greater than four feet in width, the maximum distance between parallel drainlines shall be four feet (center to center). Multiple drainlines shall be manifolded together with solid or perforated pipe. Additionally, the ends of the multiple drainlines opposite the manifolded end shall either be manifolded together with a solid line, looped together using a perforated pipe and media, or capped.
- (E) Permeable soil barrier. Geotextile fabric shall be used as the permeable soil barrier and shall be placed between the top of the media and the excavation backfill. Geotextile fabric shall conform to the following specifications for unwoven, spun-bounded polypropylene, polyester, or nylon filter wrap.

Attached Graphic

- (F) Backfilling. Only Class Ib, II, or III soils as described in §285.30 of this title (relating to Site Evaluation) shall be used for backfill. Class Ia and IV soils are specifically prohibited for use as a backfill material. The backfill material shall be mounded over the excavated area so that the center of the backfilled area slopes down to the outer perimeter of the excavated area to allow for settling. Surface runoff impacting the disposal area is not permitted and the diversion method shall be addressed during development of the planning materials.
- (G) Drainfields on irregular terrain. Where the ground slope is greater than 15% but less than 30%, a multiple line drainfield may be constructed along descending contours as shown in §285.90(5) of this title. An overflow line shall be provided from the upper excavations to the lower excavations. The overflow line shall be constructed from solid pipe with an SDR of 35 or stronger, and the excavation carrying the overflow pipe shall be backfilled with soil only.
- (H) Drainfield plans. A number of sketches, specifications, and details for drainfield construction are provided in §285.90(4) and (5) of this title.
- (2) Evapotranspirative (ET) system. An ET system may be used in soils which are classified as unsuitable for standard subsurface absorption systems according to §285.31(b) of this title with respect to texture, restrictive horizons, or groundwater. Water saving devices must be used if an ET system is to be installed. ET systems shall only be used in areas of the state where the annual average evaporation exceeds the annual rainfall. Evaporation data is provided in §285.91(7) of this title.
- (A) Liners. An impervious liner shall be used between the excavated surface and the ET system in all Class Ia soils, where seasonal groundwater tables penetrate the excavation, and

where a minimum of two feet of suitable soil does not exist between the excavated surface and either a restrictive horizon or groundwater. Liners shall be rubber, plastic, reinforced concrete, gunite, or compacted clay (one foot thick or more). If the liner is rubber or plastic, it must be impervious, and each layer must be at least 20 mils thick. Rubber or plastic liners must be protected from exposed rocks and stones by covering the excavated surface with a uniform sand cushion at least four inches thick. Clay liners shall have a permeability of 10 -7 centimeters/second or less, as tested by a certified soil laboratory.

(B) ET system sizing. The following formula shall be used to calculate the top surface area of an ET system.

Attached Graphic

- (C) The owner of the ET system shall be advised by the person preparing the planning materials of the limits placed on the system by the Q selected. If the Q is less than required by §285.91(3) of this title, the flow rate shall be included as a condition to the permit, and stated in an affidavit properly filed and recorded in the deed records of the county as specified in §285.3(b)(3) of this title (relating to General Requirements).
- (D) Backfill material. Backfill material shall consist of Class II soil as described in §285.30 of this title. All drainlines must be surrounded by a minimum of one foot of media. Backfill shall be used to fill the excavation between the media to allow the backfill material to contact the bottom of the excavation.
- (E) Vegetative cover for transpiration. The final grade shall be covered with vegetation fully capable of taking maximum advantage of transpiration. Evergreen bushes with shallow root systems may be planted in the disposal area to assist in water uptake. Grasses with dormant periods shall be overseeded to provide year-round transpiration.
- (F) ET systems. ET systems shall be divided into two or more equal excavations connected by flow control valves. One excavation may be removed from service for an extended period of time to allow it to dry out and decompose biological material which might plug the excavation. If one of the excavations is removed from service, the daily water usage must be reduced to prevent overloading of the excavation(s) still in operation. Normally, an excavation must be removed from service for two to three dry months for biological breakdown to occur.
- (G) ET system plans. A number of sketches for ET system construction are provided in §285.90(4) and (5) of this title.
- (3) Pumped effluent drainfield. Pumped effluent drainfields shall use the specifications for low-pressure dosed drainfields described in subsection (d)(1) of this section, with the following exceptions.
- (A) Applicability. If the slope of the site is greater than 2.0%, pumped effluent drainfields shall not be used. Pumped effluent drainfields may only be used by single family dwellings.
- (B) Length of distribution pipe. There shall be at least 1,000 linear feet of perforated pipe for a two bedroom single family dwelling. For each additional bedroom, there shall be an additional 400 linear feet of perforated pipe. No individual distribution line shall exceed 70 feet in length from the header.
- (C) Excavation width and horizontal separation. The excavated area shall be at least six inches wide. There shall be at least three feet of separation between trenches. Cont'd...

- (a) Septic tank effluent filters. Effective 180 days after the effective date of these rules, all effluent filters that are installed in septic tanks shall be listed and approved under the National Sanitation Foundation (NSF) Standard 46 (2000) or under any standard approved by the executive director.
- (b) Pump tanks. Pump tanks may be necessary when the septic tank outlet is at a lower elevation than the disposal field or for systems that require pressure disposal. All requirements in §285.32(b)(1)(D) (F) of this title (relating to Criteria for Sewage Treatment Systems) also apply to pump tanks. The pump tank shall be constructed according to the following specifications.
- (1) Pump tank criteria. When effluent must be pumped to a disposal area, an appropriate pump shall be placed in a separate water-tight tank or chamber. A check valve may be required if the disposal area is above the pump tank. The pump tank shall be equipped to prevent siphoning. The tank shall be provided with an audible and visible high water alarm. If an electrical alarm is used, the power circuit for the alarm shall be separate from the power circuit for the pump. Batteries may be used for back-up power supply only. All electrical components shall be listed and labeled by Underwriters Laboratories (UL). At the discretion of the permitting authority, leak testing using water filled to the inside level of the tank lid or to the top of the riser(s) may be required.
- (2) Pump tank sizing. Pump tanks shall be sized to contain one-third of a day's flow between the alarm-on level and the inlet to the pump tank. The capacity above the alarm-on level may be reduced to four hours average daily flow if the pump tank is equipped with multiple pumps. See §285.33(d)(2)(G)(iii) of this title (relating to Criteria for Effluent Disposal Systems) for sizing of pump tanks for surface application systems.
- (3) Pump specifications. A single pump may be used for flows equal to or less than 1,000 gallons per day. Dual pumps are required for flows greater than 1,000 gallons per day. A dual pump system shall have the "alarm on" level below the "second pump on" level, and shall have a lock-on feature in the alarm circuit so that once it is activated it will not go off when the second pump draws the liquid level below the "alarm on" level. All audible and visible alarms shall have a manual "silence" switch. The pump switch-gear shall be set such that each pump operates as the first pump on an alternating basis. All pumps shall be rated by the manufacturer for pumping sewage or sewage effluent.
- (4) Equalization tanks. In addition to the requirements for pump tanks in this section, equalization tanks shall meet the following criteria:
 - (A) The equalization tank must be preceded by a pretreatment tank.
- (B) If an equalization tank is serving residences, the tank shall have a volume between the pump intake level and the high water level of at least 50% of the design flow and be designed to time dose at equal intervals and equal doses throughout a 24-hour period. The tank may contain a gravity line located above the high water alarm level which allows flow to the aerobic treatment unit. The design will use no fewer than 12 doses throughout the 24-hour period.
- (C) If an equalization tank is designed to equalize flows over periods longer than a 24-hour period, the tank shall be designed to time dose at equal intervals and equal doses over the flow equalization time period. The design shall have a storage between the highest wastewater flow line during the period and the high level alarm equal to at least 20% of the flow generated

during peak days. The tank may contain a gravity line located above the high water alarm level which allows flow to the aerobic treatment unit.

- (c) Electrical wiring. All electrical wiring shall conform to the requirements the National Electric Code (1999) or under any other standards approved by the executive director. Additionally, all external wiring shall be installed in approved, rigid, non-metallic gray code electrical conduit. The conduit shall be buried according to the requirements in the National Electrical Code and terminated at a main circuit breaker panel or sub-panel. Connections shall be in approved junction boxes. All electrical components shall have an electrical disconnect within direct vision from the place where the electrical device is being serviced. Electrical disconnects must be weatherproof (approved for outdoor use) and have maintenance lockout provisions.
- (d) Grease interceptors. Grease interceptors shall be used on kitchen waste-lines from institutions, hotels, restaurants, schools with lunchrooms, and other buildings that may discharge large amounts of greases and oils to the OSSF. Grease interceptors shall be structurally equivalent to, and backfilled according to, the requirements established for septic tanks under §285.32(b)(1)(D) (F) of this title. The interceptor shall be installed near the plumbing fixture that discharges greasy wastewater and shall be easily accessible for cleaning. Grease interceptors shall be cleaned out periodically to prevent the discharge of grease to the disposal system. Grease interceptors shall be properly sized and installed according to the requirements of the 2000 edition of the Uniform Plumbing Code, the 1980 EPA Design Manual: Onsite Wastewater Treatment and Disposal Systems, or other prevailing code.
- (e) Holding tanks. Tanks shall be constructed according to the requirements established for septic tanks under §285.32(b)(1)(D) (E) of this title. Inlet fittings are required. No outlet fitting shall be provided. A baffle is not required. Holding tanks shall be used only on sites where other methods of sewage disposal are not feasible (these holding tank provisions do not apply to portable toilets or to an office trailer at a construction site). All holding tanks shall be equipped with an audible and visible alarm to indicate when the tank has been filled to within 75% of its rated capacity. A port with its smallest dimension being at least 12 inches shall be provided in the tank lid for inspection, cleaning, and maintenance. This port shall be accessible from the ground surface and must be easily removable and watertight.
- (1) Minimum capacity. The minimum capacity of the holding tank shall be sufficient to store the estimated or calculated daily wastewater flow for a period of one week (wastewater usage rate in gallons per day x seven days).
- (2) Location. Holding tanks shall be installed in an area readily accessible to a pump truck under all weather conditions, and at a location that meets the minimum distance requirements in §285.91(10) of this title (relating to Tables).
- (3) Pumping requirements. A scheduled pumping contract with a waste transporter, holding a current registration with the executive director, must be provided to the permitting authority before a holding tank may be installed. Pumping records must be retained for five years.
- (f) Composting toilets. Composting toilets will be approved by the executive director provided the system has been tested and certified under NSF International Standard 41 (1999) or under any other standards approved by the executive director.
- (g) Condensation. If condensate lines are plumbed directly into an OSSF, the increased water volume must be accounted for (added to the usage rate) in the system planning materials.

- (a) An emergency repair may be made to an on-site sewage facility (OSSF) providing that the repair:
- (1) is made for the abatement of an immediate, serious and dangerous health hazard; and
- (2) does not constitute an alteration of that OSSF system's planning materials and function.
- (b) Emergency repairs include tasks such as replacing tank lids, replacing inlet and outlet devices, repairing risers and riser caps, repairing or replacing disinfection devices, repairing damaged drip irrigation tubing and repairing solid lines. Such repairs must meet criteria established in this chapter.
- (c) The individual authorized to make the repair shall notify the permitting authority, in writing, within 72 hours after starting the emergency repairs. The notice must include a detailed description of the methods and materials used in the repair.
- (d) An inspection of the emergency repairs may be required at the discretion of the permitting authority.

Abandoned Tanks, Boreholes, Cesspools, and Seepage Pits

- (a) A tank that is not to be used again for holding sewage shall be abandoned.
- (b) To properly abandon, the owner shall conduct the following actions, in the order listed.
- (1) All tanks, boreholes, cesspools, seepage pits, holding tanks, and pump tanks shall have the wastewater removed by a waste transporter, holding a current registration with the executive director.
- (2) All tanks, boreholes, cesspools, seepage pits, holding tanks, and pump tanks shall be filled to ground level with fill material (less than three inches in diameter) which is free of organic and construction debris.

RULE §285.37 On-Site Sewage Facilities and Water Treatment Equipment and Appliances

- (a) Water treatment equipment is defined as an appliance, which includes water softeners and reverse osmosis systems, used to:
- (1) alter the mineral content of water;
- (2) alter the microbiological content of water;
- (3) alter other substances found in water; or
- (4) purify water.
- (b) Back flush or discharge from water treatment equipment installed on or after September 1, 2003, may be discharged into an on-site sewage facility (OSSF) as provided in this subsection.
- (1) Water softener.
- (A) The water softener must regenerate using a demand-initiated regeneration (DIR) control device. The water softener must be clearly labeled as being equipped with a DIR control device as follows:

- (i) the label shall be affixed to the outside of the water softener so the label can be easily inspected and read; and
 - (ii) the label shall provide the name of the company that installed the water softener.
- (B) A water softener may be connected to an OSSF with a non-standard or proprietary treatment system only as described in §285.32(c) and (d) of this title (relating to Criteria for Sewage Treatment Systems) if the water softener drain line:
 - (i) bypasses the treatment system; and
- (ii) connects directly to a pump tank if the OSSF has a pump tank or directly to the pipe between the treatment system and the disposal system if no pump tank exists.
- (C) An owner may continue to use a water softener that discharges to an OSSF and does not meet the requirements of subparagraph (A) of this paragraph if the water softener was installed before September 1, 2003. An owner must replace any water softener installed before September 1, 2003, with a water softener that meets the requirements of subparagraphs (A) and (B) of this paragraph at such time as:
 - (i) an owner replaces the existing water softener; or
- (ii) an owner or installer installs, alters, constructs, or repairs an OSSF for the structure or property served by the existing water softener.
- (2) Reverse osmosis system.
- (A) Point-of-use (under sink unit) reverse osmosis systems. The back flush from a point-of-use reverse osmosis system may be discharged into an OSSF without including calculations of the back flush water volume in the OSSF planning materials.
- (B) Point-of-entry (whole house unit) reverse osmosis systems. The back flush from a point-of-entry reverse osmosis system may be discharged into an OSSF if:
- (i) the owner can demonstrate that the point-of-entry reverse osmosis system does not cause hydraulic overloading of the OSSF; or
- (ii) the water volume from the point-of-entry reverse osmosis system is accounted for (added to the usage rate in §285.91(3) of this title (relating to Tables)) by providing calculations of the increase in wastewater volume with the OSSF planning materials.
- (3) Water treatment equipment other than water softeners and reverse osmosis systems. If an owner uses water treatment equipment other than water softeners or reverse osmosis systems, the back flush from the water treatment equipment may be discharged into an OSSF if the water volume is added to the OSSF usage rate in §285.91(3) of this title. This water volume calculation must be provided with the OSSF planning materials.
- (c) Discharges from all water treatment equipment shall enter the OSSF system through an airgap or an airgap device as required in the Uniform Plumbing Code (2000).

RULE §285.38 Prevention of Unauthorized Access to On-Site Sewage Facilities (OSSFs)

(a) Applicability.

- (1) The construction criteria under this subsection applies to:
- (A) pretreatment (trash) tanks referenced in §285.32(b)(1)(G) of this title (relating to Criteria for Sewage Treatment Systems);
 - (B) proprietary treatment units referenced in §285.32(c) of this title;
 - (C) non-standard treatment units referenced in §285.32(d) of this title;

- (D) pump tanks referenced in §285.34(b) of this title (relating to Other Requirements);
- (E) holding tanks referenced in §285.34(e) of this title; and
- (F) septic tanks referenced in §285.32(b)(1) of this title.
- (2) The construction criteria found in this subsection is in addition to the construction criteria in §285.32 of this title.
- (b) All tanks must have inspection or cleanout ports located on the tank top over all inlet and outlet devices. Each inspection or cleanout port must be offset to allow for pumping of the tank. The ports may be configured in any manner as long as the smallest dimension of the opening is at least 12 inches, and is large enough to provide for maintenance and equipment removal.
- (c) With the exception of septic tanks, all inspection and cleanout ports shall have risers over the port openings which extend to the ground surface. A secondary plug, cap, or other suitable restraint system shall be provided below the riser cap to prevent tank entry if the cap is unknowingly damaged or removed.
- (d) All septic tanks buried more than 12 inches below the ground shall have risers over the port openings. The risers shall extend from the tank surface to no more than six inches below the ground. A secondary plug, cap, or other suitable restraint system shall be provided below the riser cap to prevent tank entry if the cap is unknowingly damaged or removed.

 (e) Risers.
- (1) The risers shall have inside diameters which are equal to or larger than the inspection or cleanout ports.
- (2) Risers must be permanently fastened to the tank lid or cast into the tank. The connection between the riser and the tank lid must be watertight.
- (3) Risers must be fitted with removable watertight caps and protected against unauthorized intrusions. Acceptable protective measures include:
 - (A) a padlock;
 - (B) a cover that can be removed with tools;
- (C) a cover having a minimum net weight of 29.5 kilograms (65 pounds) set into a recess of the tank lid; or
 - (D) any other means approved by the executive director.
- (4) Risers and riser caps exposed to sunlight must have ultraviolet light protection.
- (5) Risers must be able to withstand the pressures created by the surrounding soil.
- (f) Installation of a riser to any component of a new OSSF is considered construction under this chapter and must be performed by a licensed installer.
- (g) Installation of risers for OSSF components installed on or after September 1, 2012, are considered an emergency repair as described in §285.35 of this title (relating to Emergency Repairs) and may be performed by either a licensed Installer, licensed maintenance provider, or registered maintenance technician.
- (h) Any person who accesses any secured lid(s) or cover(s) on an OSSF shall secure the lid(s) or cover(s) when access is complete.
- (i) All inspection reports sent to Authorized Agents, Regional Offices, and homeowners must document that the access to the OSSF inspection and cleanout ports was secured after the maintenance or inspection activities were completed or that the OSSF system owner refused to pay for repairs that were needed to secure the OSSF inspection and cleanout ports.

- (a) An installer shall provide the owner of an on-site sewage facility (OSSF) with written information regarding maintenance and management practices and water conservation measures related to the OSSF installed, repaired, or maintained by the installer.
- (b) Owners shall have the treatment tanks pumped on a regular basis in order to prevent sludge accumulation from spilling over to the next tank or the outlet device. Owners of treatment tanks shall engage only persons registered with the executive director to transport the treatment tank contents.
- (c) Owners shall not allow driveways, storage buildings, or other structures to be constructed over the treatment or disposal systems.

OSSFs on the Recharge Zone of the Edwards Aquifer

- (a) Applicability. The following additional provisions apply to the Edwards Aquifer recharge zone as defined in §285.2 of this title (relating to Definitions) and are not intended to be applied to any other areas in the State of Texas.
- (b) Additional application requirements for new OSSFs. All planning materials shall be submitted to the permitting authority by a professional engineer or professional sanitarian.
- (c) Conditions for obtaining an authorization to construct. In order to obtain an authorization to construct in the Edwards Aquifer recharge zone, the following conditions must be met.
- (1) Minimum lot sizes. Each lot or tract of land on the recharge zone on which OSSFs are to be located shall have an area of at least one acre (43,560 square feet) per single family dwelling.
- (2) Minimum separation distances from recharge features.
- (A) No sewage treatment tank or holding tank may be located within 50 feet of a recharge feature as defined in §285.2 of this title.
 - (B) No soil absorption system may be located within 150 feet of a recharge feature.
- (C) Additional separation distances in §285.91(10) of this title (relating to Tables) shall be used.
- (d) Existing OSSFs. OSSFs shall comply with the provisions of this subchapter except as provided under §285.3(f)(1) of this title (relating to General Requirements). If the OSSF is required to have a new permit, the permit shall be obtained according to §285.3 of this title. An OSSF installed on the recharge zone before April 11, 1977, in either Uvalde or Kinney Counties is not required to be permitted, provided the OSSF is not causing pollution, is not a threat to the public health, is not a nuisance, and has not been altered.
- (e) Exceptions for certain lots. Lots platted and recorded with the following counties in their official plat record, deed, or tax records before the date indicated in this subsection, are exempted from the one-acre minimum lot size requirement, according to the conditions of subsection (f) of this section. However, an Edwards Aquifer protection plan under Chapter 213 of this title (relating to Edwards Aquifer) may be required for construction of regulated activities, including home construction:
- (1) Kinney, Uvalde, Medina, Bexar, and Comal Counties--March 26, 1974;
- (2) Hays County--June 21, 1984;
- (3) Travis County--November 21, 1983; and
- (4) Williamson County--May 21, 1985.

- (f) Notice. Any owner who divides his property into two or more residential lots, on which any part of the OSSF will be on the recharge zone, must inform, in writing, each prospective purchaser, lessee, or renter of the following:
- (1) which lots within the regulated development are subject to the terms and conditions of this section:
- (2) that an authorization to construct shall be required before an OSSF can be constructed in the subdivision;
- (3) that a notice of approval shall be required for the operation of an OSSF; and
- (4) whether an application for a water pollution abatement plan as defined in Chapter 213 of this title has been made, whether it has been approved, and if any restrictions or conditions have been placed on that approval.

Edwards Aquifer Protection Plan

- (a) An Edwards Aquifer protection plan as defined in Chapter 213 of this title (relating to Edwards Aquifer) shall be approved by the appropriate regional office before an authorization to construct may be issued for an OSSF by a permitting authority.
- (b) For projects where an Edwards Aquifer protection plan has been approved by a regional office, the written notice required in §285.40(f) of this title (relating to OSSFs on the Recharge Zone of the Edwards Aquifer) shall include the separation distance requirements to any existing or possible recharge features found on the proposed lot or lots. The location of recharge features can be obtained from the designated representative or authorized agent of the county where the development will take place, from an affected groundwater conservation district, or as identified in the water pollution abatement plan for the proposed lot or lots as provided in §213.5(b)(4)(F)(ii) of this title (relating to Required Edwards Aquifer Protection Plans, Notification, and Exemptions).

RULE §285.42

Other Requirements

- (a) If any recharge feature is discovered during construction of an OSSF, all regulated activities near the feature shall be suspended immediately. The owner shall immediately notify the appropriate regional office of the discovery of the feature. Activities regulated under Chapter 213 of this title (relating to Edwards Aquifer) or this chapter shall not proceed near the feature until the permitting authority, in conjunction with the appropriate regional office, has reviewed and approved a plan proposed to protect the feature, the structural integrity of the OSSF, and the water quality of the aquifer. The plan shall be sealed, signed, and dated by a professional engineer.
- (b) No OSSF may be installed closer than 75 feet from the banks of the Nueces, Dry Frio, Frio, or Sabinal Rivers downstream from the northern Uvalde county line to the recharge zone.
- (c) Additional requirements may apply as required by the permitting authority's order, ordinance, or resolution.

- (a) The procedures for issuing licenses and registrations for on-site sewage facilities (OSSF) installers, designated representatives, apprentices, site evaluators, maintenance providers, and maintenance technicians are in Chapter 30 of this title (relating to Occupational Licenses and Registrations).
- (b) Any individual who constructs any part of an OSSF shall hold a current installer license appropriate for the type of system being installed, except as noted in §30.244 of this title (relating to Exemptions). This does not include the individuals under the direct supervision of the licensed installer or registered apprentice.
- (c) Any individual who performs the duties of a designated representative under §285.62 of this title (relating to Duties and Responsibilities of Designated Representatives) on behalf of the authorized agent shall possess a current designated representative license. Individuals may not advertise or represent themselves to the public as designated representatives unless they are employed, appointed, or contracted by an authorized agent and hold a current designated representative license.
- (d) Any individual who performs the duties of an apprentice under §285.63 of this title (relating to Duties and Responsibilities of Registered Apprentices) must hold a current apprentice registration under a licensed installer.
- (e) Any individual, other than a professional engineer, who performs the duties of a site evaluator under §285.60 of this title (relating to Duties and Responsibilities of Site Evaluators) shall possess a current site evaluator license. An individual possessing a current professional engineer license is not required to possess a site evaluator license.
- (f) When required by the permitting authority, the installer or the installer's apprentice must be present at the job site during the inspection or re-inspection of the OSSF.
- (g) Any individual who acts in any capacity for a permitting authority shall not, within that permitting authority's area of jurisdiction:
- (1) work as an apprentice to an OSSF installer;
- (2) work as an OSSF installer;
- (3) work for an OSSF maintenance provider or maintenance technician;
- (4) work as a site evaluator; or
- (5) perform any other OSSF-related activities which fall under the permitting authority's regulatory jurisdiction, except those activities directly related to the individual's duties as an employee of, appointee to, or contractor for the permitting authority.
- (h) An Installer I is authorized to construct OSSFs as described in §285.91(9) of this title (relating to Tables).
- (i) An Installer II is authorized to construct all types of OSSFs as described in §285.91(9) of this title.
- (j) Any individual who performs maintenance of aerobic OSSFs under §285.64 of this title (relating to Duties and Responsibilities of Maintenance Providers and Maintenance Technicians) shall possess a current maintenance provider license or maintenance technician registration with the commission.

Duties and Responsibilities of Site Evaluators

A site evaluator shall:

- (1) possess a current license from the executive director;
- (2) record their license number on all site evaluations, and all other correspondence prepared as a site evaluator under this chapter;
- (3) provide true and accurate information in the site evaluation report required by §285.30(a) of this title (relating to Site Evaluation) and in any other documentation;
- (4) maintain a current professional engineer license, professional sanitarian license, professional geoscientist license or certified professional soil scientist certificate, in addition to the site evaluator license if the site evaluator license was granted on the basis of holding one of the licenses listed in this section;
- (5) conduct preconstruction site evaluations, including visiting the site and performing soil analysis, a site survey, or other activities necessary to determine if a site is suitable for an on-site sewage facility (OSSF); and
- (6) maintain a current address and phone number with the executive director and submit any change in address or phone number in writing within 30 days after the date of the change.

RULE §285.61

Duties and Responsibilities of Installers

An installer shall:

- (1) possess a current Installer I or Installer II license before beginning construction of an onsite sewage facility (OSSF);
- (2) record the installer's license number on all bids, proposals, contracts, invoices, proposed construction drawings, or other correspondence with owners, the executive director, or authorized agents;
- (3) provide true and accurate information on any application or any other documentation;
- (4) begin the construction of an OSSF only after obtaining documentation that the owner, or owner's agent, has the permitting authority's authorization to construct, unless a permit is not required;
- (5) notify the permitting authority of the date on which the installer plans to begin the construction of an OSSF, unless a permit is not required;
- (6) construct an OSSF to meet the minimum criteria required by this chapter or the more stringent requirements of the permitting authority;
- (7) construct the OSSF that has been authorized by the permitting authority for the specific location identified in the site evaluation;
- (8) stop construction and return to the permitting authority to change the planning materials for the permit if site or soil conditions, materials, or supplies make compliance with the planning materials impossible;
- (9) be present at the job site during the construction of the OSSF or be represented by an apprentice;
- (10) be present at the job site at least once each work day if the OSSF work is supervised by an apprentice and verify that the work performed by the apprentice is according to the requirements of this chapter;

- (11) request the initial, final, and any other required inspection or inspections from the permitting authority;
- (12) refrain from removing materials from, or altering components of, an OSSF after the final inspection;
- (13) submit to the permitting authority, within 72 hours of starting emergency repairs, a written statement describing the need for any emergency repair and the work performed;
- (14) maintain a current address and phone number with the executive director and submit any change in address or phone number in writing within 30 days after the date of the change; and
- (15) make all OSSF repairs in accordance with the approved planning materials and this chapter.

Duties and Responsibilities of Designated Representatives

A designated representative shall:

- (1) possess a current license from the executive director;
- (2) be employed, appointed, or contracted by an authorized agent;
- (3) enforce the rules and regulations of the Texas Health and Safety Code, Chapter 366, the Texas Water Code, this chapter, and the permitting authority;
- (4) assist the authorized agent in amending the authorized agent's order, ordinance, or resolution when necessary;
- (5) conduct subdivision reviews in conformance with this chapter;
- (6) review variance requests to ensure compliance with the requirements of the permitting authority;
- (7) approve only planning materials that conform with the requirements of this chapter and the requirements of the permitting authority;
- (8) issue the authorization to construct;
- (9) verify, before the initial inspection, that the installer possesses a current license and has the correct classification for constructing the permitted or planned on-site sewage facility (OSSF);
- (10) conduct construction inspections as required under §285.3(d) of this title (relating to General Requirements);
- (11) approve only construction that conforms with this chapter, the authorized agent's approved order, ordinance, or resolution, and the notice of approval;
- (12) issue the notice of approval;
- (13) ensure collection of all OSSF related fees;
- (14) ensure maintenance of accurate records of permitting, fees, inspections, maintenance reports, and complaints;
- (15) investigate complaints and take appropriate and timely action;
- (16) record his license number on all plan reviews, complaint investigations, inspection reports, site evaluations, and any other correspondence prepared in performance of the duties of a Designated Representative under this chapter;
- (17) record the installer license number in any inspection reports relating to that installer;
- (18) receive compensation for OSSF related services within the authorized agent's area of jurisdiction, only from the authorized agent or according to a signed contract with the authorized agent;

- (19) while employed by, appointed to, or contracted by the authorized agent, refrain from performing any of the following activities within the authorized agent's area of jurisdiction:
 - (A) working as an apprentice to an OSSF installer;
 - (B) working as an OSSF installer;
 - (C) working for an OSSF maintenance provider;
 - (D) working as a site evaluator; or
- (E) performing any other OSSF-related activities which fall under the authorized agent's regulatory jurisdiction, except those activities directly related to the individual's duties as a designated representative for the authorized agent;
- (20) verify the existence of a maintenance contract between an owner and the maintenance provider according to §285.7(d) of this title (relating to Maintenance Requirements);
- (21) maintain a current address and phone number with the executive director and submit any change in address or phone number in writing within 30 days after the date of the change; and
- (22) receive written permission from the designated representative's employer if the designated representative desires to perform any OSSF-related activities for compensation outside of the authorized agent's regulatory jurisdiction, to be kept on file in the designated representative's office.

Duties and Responsibilities of Registered Apprentices

(a) An apprentice shall:

- (1) possess a current registration from the executive director;
- (2) represent his supervising installer during construction at the site;
- (3) perform services associated with on-site sewage facility (OSSF) construction under the direct supervision and direction of the installer on-site or be in direct communication with the installer:
- (4) refrain from receiving compensation for an OSSF installation from anyone except the supervising installer; and
- (5) maintain a current address and phone number with the executive director and submit any change in address or phone number in writing within 30 days after the date of the change.
- (b) An apprentice shall not act as, advertise, or offer to perform services of an installer. An apprentice may not perform any services associated with OSSF construction except under the direct supervision of an installer holding a current license or according to the supervising installer's express directions.

RULE §285.64

Duties and Responsibilities of Maintenance Providers and Maintenance Technicians

(a) A maintenance provider shall:

- (1) possess a current license from the executive director;
- (2) ensure maintenance of accurate records of fees, inspections, and reports;
- (3) satisfy the requirements of the maintenance contract between the homeowner of the OSSF system and the maintenance provider according to §285.7 of this title (relating to Maintenance Requirements);

- (4) maintain a current address and phone number with the executive director and submit any change in address or phone number to the executive director in writing within 30 days after the date of the change; and
- (5) perform maintenance on each OSSF system under executed contract, keep a maintenance record, and submit maintenance reports to the permitting authority and the owner of the OSSF for whom the installer has contracted to provide maintenance, according to §285.7 of this title. (b) A maintenance technician shall:
- (1) possess a current registration from the executive director;
- (2) represent his supervising maintenance provider while performing maintenance on an OSSF;
- (3) perform services associated with OSSF maintenance under the direct supervision and direction of the maintenance provider on-site or be in direct communication with the maintenance provider;
- (4) not receive compensation for OSSF maintenance from anyone except the supervising maintenance provider;
- (5) maintain a current address and phone number with the executive director and submit any change in address or phone number to the executive director in writing within 30 days after the date of the change; and
- (6) not advertise or otherwise portray themselves as a maintenance provider.

RULE §285.65 Suspension or Revocation of License or Registration

- (a) Suspension. In addition to the grounds listed in Texas Water Code, §7.303, the commission may suspend an OSSF installer's license, a designated representative's license, a site evaluator's license, an apprentice's registration, a maintenance provider's license, or a maintenance technician's registration for violation of duties and responsibilities listed in this subchapter, as recommended by the executive director. Additional grounds for suspension of these licenses and registrations include (and are not limited to) the following reasons.
- (1) A maintenance provider's license can be suspended for:
- (A) failing to perform required maintenance on an OSSF for at least eight consecutive months (the failure to maintain records is evidence of failure to perform maintenance on the OSSF);
- (B) failing to properly submit maintenance reports required by §285.7(d) of this title (relating to Maintenance Requirements) for an individual OSSF in a 12-month period; or
- (C) failing to properly submit four or more required OSSF maintenance reports over any two-year period.
- (2) A designated representative's license can be suspended for:
- (A) failing to verify, before the initial inspection for a particular OSSF, that the individual installing the OSSF is a properly licensed installer;
- (B) failing to investigate nuisance complaints or complaints against installers, within 30 days of receipt of the complaint, according to §285.71 of this title (relating to Authorized Agent Enforcement of OSSFs); or
- (C) failing to enforce the requirements of an order, ordinance, or resolution of an authorized agent.

- (b) Revocation. In addition to the grounds listed in Texas Water Code, §7.303 the commission may revoke an OSSF installer's license, a designated representative's license, a site evaluator's license, an apprentice's registration, a maintenance provider's license, or a maintenance technician's registration for violation of duties and responsibilities listed in this subchapter, as recommended by the executive director. Additional grounds for revocation of these licenses and registrations include (and are not limited to) the following reasons.
- (1) An OSSF installer's license can be revoked for:
- (A) constructing, or otherwise facilitating the construction of, an OSSF that is not in compliance with this chapter; or
- (B) allowing, or beginning, the construction of an OSSF without a permit when a permit is required.
- (2) A designated representative's license can be revoked for:
- (A) approving construction of an OSSF that is not in conformance with this chapter, the authorized agent's approved order, ordinance, or resolution or the notice of approval;
- (B) practicing as an apprentice, maintenance provider, maintenance technician, site evaluator or an installer in the authorized agent's area of jurisdiction while employed, appointed, or contracted by that authorized agent; or
- (C) working for a maintenance provider or maintenance company in the authorized agent's area of jurisdiction while employed, appointed, or contracted by that authorized agent.
- (3) A site evaluator's license can be revoked for failing to maintain a current professional engineer license, professional sanitarian license, professional geoscientist license, or a certified professional soil scientist certificate.
- (4) An apprentice's registration can be revoked for:
- (A) acting as, advertising, or performing duties and responsibilities of an installer without the direct supervision of, or direct communication with, the supervising installer; or
- (B) receiving compensation for an OSSF installation from someone other than the supervising installer.
- (5) A maintenance provider's license or maintenance company's registration can be revoked for:
 - (A) failing to perform required maintenance on an aerobic OSSF in a 12-month period; or
- (B) failing to properly submit maintenance reports required by §285.7(d) of this title for an individual homeowner in any consecutive 12-month period.
- (6) A maintenance technician's registration can be revoked for:
- (A) acting as, advertising, or otherwise portraying themselves as a maintenance provider, or performing duties and responsibilities of a maintenance provider without the direct supervision of, or direct communication with, the supervising maintenance provider; or
- (B) receiving compensation for OSSF maintenance from someone other than the supervising maintenance provider.

RULE §285.70 Duties of Owners With Malfunctioning OSSFs

(a) If the executive director or the authorized agent determines that an on-site sewage facility (OSSF) is malfunctioning, as defined in §285.2 of this title (relating to Definitions), the owner shall bring the OSSF into compliance by repairing the malfunction. The owner shall initiate repair of a malfunctioning OSSF no later than:

- (1) the 30th day after the date which the owner is notified by the executive director or the authorized agent of the malfunctioning system, if the owner has not been notified of the malfunctioning system during the previous 12 months;
- (2) the 20th day after the date on which the owner is notified by the executive director or the authorized agent of the malfunctioning system, if the owner has been notified of the malfunctioning system at least once during the previous 12 months; or
- (3) the 10th day after the date on which the owner is notified by the executive director or the authorized agent of the malfunctioning system, if the owner has been notified of the malfunctioning system at least twice during the previous 12 months.
- (b) If aerobic treatment system maintenance is provided by the homeowner, as described in §285.7(d)(4) of this title (relating to Maintenance Requirements), an authorized agent or the commission may require the homeowner to contract for maintenance of the on-site sewage disposal system using aerobic treatment for a single-family residence if the system is located in a county of at least 40,000 persons and:
- (1) the authorized agent or commission determines that the owner has violated this chapter or a rule adopted or order or permit issued under this chapter and the owner fails to correct the violation no later than the 10th day after the date of receipt of notification by the permitting authority; or
- (2) the owner commits another violation before the third anniversary of the initial violation of this chapter or rule adopted under the Texas Health and Safety Code, Chapter 366.
- (c) If, under this section, an authorized agent or the commission requires the system's owner to contract for the maintenance of the system, the order, resolution, or rule may require the maintenance provider to:
 - (1) inspect the system at specified intervals;
- (2) submit a report on each inspection to the authorized agent or commission; and
- (3) provide a copy of each report submitted to the system's owner.

RULE §285.71 Authorized Agent Enforcement of OSSFs

- (a) Complaints. The authorized agent shall investigate a complaint regarding an on-site sewage facility (OSSF) within 30 days after receipt of the complaint, notify the complainant of the findings, and take appropriate and timely action on all documented violations. Appropriate action may include criminal or civil enforcement action as necessary under the authority of their order, ordinance, or resolution, the Texas Water Code, Chapters 7 and 26, or the Texas Health and Safety Code, Chapters 341 and 366. This may include complaints against:
- (1) registered apprentices, maintenance technicians, licensed installers, site evaluators, maintenance providers, and designated representatives;
- (2) individuals performing the duties listed above not holding a current commission license or registration or failing to maintain a license or registration, including professional engineers and professional sanitarians;
- (3) owners in violation of this chapter or the authorized agent's order, ordinance, or resolution; or
- (4) owners of malfunctioning OSSFs on the owners' property.

- (b) Conviction or court judgment under subsection (a)(1) and (2) of this section. Upon conviction or court judgment, the authorized agent shall send a copy of the conviction or court judgment to the executive director.
- (c) Referral of complaints under subsection (a)(1) and (2) of this section. If there are unusual circumstances involved, or if the authorized agent is unable to take enforcement action, the authorized agent may refer complaints to the executive director in writing at any time after a documented investigation of the complaint has been completed

General Requirements

- (a) For the purpose of this chapter, graywater is defined as wastewater from showers; bathtubs; handwashing lavatories; sinks that are used for disposal of household or domestic products; sinks that are not used for food preparation or disposal; and clothes-washing machines. Graywater does not include wastewater from the washing of material, including diapers, soiled with human excreta or wastewater that has come in contact with toilet waste. (b) Construction of a graywater reuse system, including storage and disposal systems, must comply with this chapter; Chapter 210, Subchapter F of this title (relating to Use of Graywater and Alternative Onsite Water); and any more stringent requirements of the local permitting authority. For the purposes of this subchapter, a graywater reuse system begins at the graywater stub-out of a single family dwelling.
- (c) A graywater reuse system must not create a nuisance or damage the quality of surface water or groundwater. If a graywater reuse system creates a nuisance, threatens human health, or damages the quality of surface water or groundwater, the permitting authority may take action under §285.71 of this title (relating to Authorized Agent Enforcement of OSSFs). (d) A graywater reuse system shall comply with the requirements of this subchapter as they existed on the date installation was completed. The previous version of this subchapter is continued in effect for this purpose. Any alterations to an existing system must comply with this chapter; Chapter 210, Subchapter F of this title; and any more stringent requirements of the local permitting authority.
- (e) No reduction in the size of the on-site sewage facility (OSSF) will be allowed when using a graywater reuse system unless the OSSF meets all of the conditions and requirements of §285.81 of this title (relating to Requirements and Conditions for Potentially Reducing the Size of an OSSF Disposal System for a Single Family Residence with a Graywater Reuse System or a Combined Reuse System).
- (f) If the OSSF is not a reduced OSSF as described in §285.81 of this title, the graywater from either a graywater reuse system or a combined reuse system authorized under Chapter 210, Subchapter F of this title may, be connected to the OSSF to dispose of the graywater during periods when graywater is not being reused. If the reuse system is a combined reuse system as defined under Chapter 210, Subchapter F of this title, the flows from alternative onsite water sources must be diverted and shall not be allowed to enter the OSSF. Alternative water reuse systems as defined in Chapter 210, Subchapter F of this title, shall not be connected to the OSSF as OSSFs are not authorized nor designed to treat or dispose of flows from alternative onsite water sources. The piping connecting the graywater to the OSSF shall meet the applicable requirements of Subchapter D of this chapter (relating to Planning, Construction, and Installation Standards for OSSFs).

Requirements and Conditions for Potentially Reducing the Size of an OSSF Disposal System for a Single Family Residence with a Graywater Reuse System or a Combined Reuse System

- (a) Graywater reuse systems and combined reuse systems are authorized in Chapter 210, Subchapter F of this title (relating to Use of Graywater and Alternative Onsite Water) without a permit, without the submission of planning materials, and without meeting the requirements and conditions of this section. However, a homeowner requesting an on-site sewage facility (OSSF) disposal system smaller than required in §285.33 of this title (relating to Criteria for Effluent Disposal Systems) must obtain a permit and meet the requirements and conditions of this section. Additionally, the potential reduction of the OSSF disposal system in this section only applies to single family residence with a graywater reuse or a combined reuse system. OSSF disposal systems for non-single family residences with a graywater reuse or a combined reuse system shall not have an OSSF disposal system reduction.
- (b) Effluent disposal system sizing. If the graywater reuse system or combined reuse system serving the single family residence is in compliance with Chapter 210, Subchapter F of this title, the effluent disposal system required in §285.33 of this title may be reduced in accordance with Table I in Figure: 30 TAC §285.81(b) of this section.

Attached Graphic

- (c) Verification of plumbing entering the OSSF. A licensed master plumber shall evaluate and document, after the plumbing is installed, which sewage sources will be entering the OSSF. The documentation must be provided to the OSSF permitting authority.
- (d) Increased wastewater strength. When graywater is removed from the total sewage stream, the remaining sewage stream entering the OSSF will have a higher organic strength. The resulting increase in sewage strength shall be determined in accordance with Table II in Figure: 30 TAC §285.81(d) of this section.

Attached Graphic

- (e) If the effluent disposal system does not require secondary treatment, either a professional sanitarian or a professional engineer shall demonstrate with effective treatment design and supporting calculations that the proposed treatment system will reduce the effluent quality down to 140 milligrams per liter five-day biochemical oxygen demand (mg/l BOD₅) prior to entering the effluent disposal system.
- (f) If the effluent disposal system requires secondary treatment, then a professional engineer shall demonstrate with effective treatment design and supporting calculations that the effluent quality meets the levels outlined in §285.32(e) of this title (relating to Criteria for Sewage Treatment Systems).
- (g) If the effluent disposal system is reduced based on the presence of a graywater reuse system or a combined reuse system, a reserve area equivalent to the reduced area shall be shown to be available for future construction of a disposal field should the graywater reuse system or combined reuse system be abandoned at a later date. The reserve area shall meet the setbacks

required by §285.91(10) of this title (relating to Tables) and shall not be used for any surface improvements.

- (h) Graywater or alternative onsite water, as defined in Chapter 210, Subchapter F of this title, shall not be applied to the surface of a reduced effluent disposal system.
- (i) The reduced effluent disposal system is not sized to accommodate graywater. Therefore, there shall not be any physical connection between the graywater reuse system or the combined reuse system and any part of the OSSF without authorization from the OSSF permitting authority.
- (j) In addition to the requirements outlined in Chapter 210, Subchapter F of this title, a graywater reuse system or a combined reuse system, used in association with a reduced effluent disposal system under this section, must have a storage tank capable of storing a volume of three days of graywater. The storage is necessary to prevent application of graywater during periods when the landscape is saturated.
- (k) Before a license to operate is issued for a reduced effluent disposal system allowed under this section, an affidavit shall be properly filed and recorded in the deed records of the county. The affidavit must include the owner's full name, the legal description of the property, a statement that the permit for the OSSF is transferred to the new owner upon transfer of the property, a statement that the effluent disposal system is reduced due to the presence of a graywater reuse system or a combined reuse system, a statement that the specified reserve area shall not contain surface improvements, and a statement that the graywater reuse system or combined reuse system cannot be connected to the OSSF without obtaining a permit from the OSSF permitting authority.
- (l) If the property owner of a graywater reuse system or a combined reuse system on a property served by a reduced effluent disposal system is convicted under or found in violation of any statute related to graywater or public health nuisance, and the system is not properly repaired in a timely manner, the OSSF permitting authority may require the graywater to be connected to the OSSF. If the OSSF permitting authority requires the graywater to be connected to the OSSF, the effluent disposal system must be expanded to accommodate all the flow required in §285.91(3) of this title, and the expansion must be permitted by the OSSF permitting authority.

The following figures are necessary for the proper location, planning, construction, and installation of an on-site sewage facility (OSSF).

(1) Figure 1. Maximum Application Rates for Surface Application of Treated Effluent in Texas.

Attached Graphic

(2) Figure 2. Model Affidavit to the Public.

Attached Graphic

(3) Figure 3. Sample Testing and Reporting Record.

Attached Graphic

(4) Figure 4. Typical Drainfields - Sectional View.

Attached Graphic

(5) Figure 5. Typical Drainfields.

Attached Graphic

(6) Figure 6. Two Compartment Septic Tank.

Attached Graphic

(7) Figure 7. Two Septic Tanks in Series.

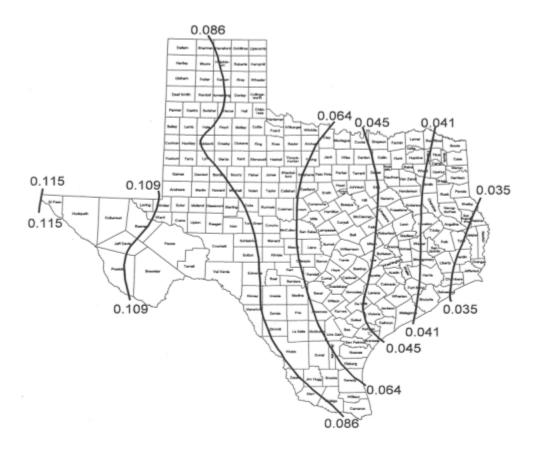
Attached Graphic

(8) Figure 8. Intermittent Sand Filters.

Attached Graphic

(9) Figure 9. Intermittent Sand Filter Underdrain and Pumpwell. <u>Attached Graphic</u>

Figure 1 Maximum Application Rates for Surface Application of Treated Effluent in Texas.



Note: To obtain the application rate for any particular area, refer to the isopleth line to the left of the area.

Figure 2. Model Affidavit to the Public.

THE COUNTY OF (insert county name) § STATE OF TEXAS **AFFIDAVIT** According to Texas Commission on Environmental Quality Rules for On-Site Sewage (OSSFs) Facilities, this document is filed in the Deed Records of (insert county name) County, Texas. The Texas Health and Safety Code, Chapter 366 authorizes the Texas Commission on Environmental Quality (commission) to regulate on-site sewage facilities (OSSFs). Additionally, the Texas Water Code (TWC), §5.012 and §5.013, gives the commission primary responsibility for implementing the laws of the State of Texas relating to water and adopting rules necessary to carry out its powers and duties under the TWC. The commission, under the authority of the TWC and the Texas Health and Safety Code, requires owners to provide notice to the public that certain types of OSSFs are located on specific pieces of property. To achieve this notice, the commission requires a recorded affidavit. Additionally, the owner must provide proof of the recording to the OSSF permitting authority. This recorded affidavit is not a representation or warranty by the commission of the suitability of this OSSF, nor does it constitute any guarantee by the commission that the appropriate OSSF was installed. II An OSSF requiring a maintenance contract, according to 30 Texas Administrative Code §285.91(12) will be installed on the property described as (insert legal description): The property is owned by (insert owner's full name) This OSSF shall be covered by a continuous service policy for the first two years. After the initial two-year service policy, the owner of an aerobic treatment system for a single family residence shall either obtain a maintenance contract within 30 days or maintain the system personally. Upon sale or transfer of the above-described property, the permit for the OSSF shall be transferred to the buyer or new owner. A copy of the planning materials for the OSSF may be obtained from (insert name of permitting authority). WITNESS BY HAND(S) ON THIS DAY OF , . .

SWORN TO AND SUBSCRIBED BEFORE ME ON THIS ____ DAY OF _____

(Owner(s) signature(s))

Notary Public, State of Texas Notary's Printed Name: My Commission Expires:

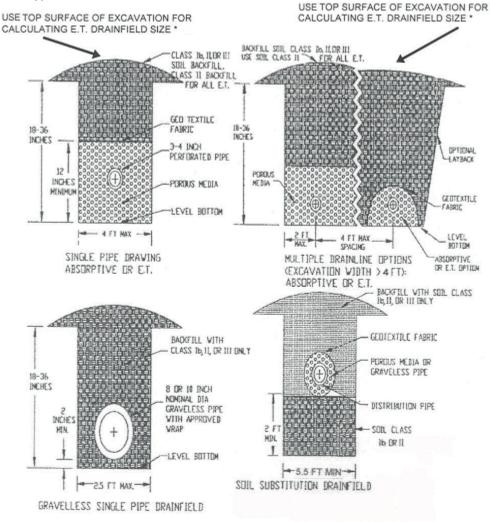
Figure 3. Sample Testing and Reporting Record.

This testing and reporting record shall be completed, signed, and dated after each maintenance check and test. Once copy shall be retained by the maintenance provider performing the maintenance. The second copy shall be sent to the local permitting authority and the third copy shall be sent to the system owner.

Required frequency of maint months). Actual date of test:	enance check and tests – (daily, w	eekly, monthly, quarterly, every 4
2. System inspection:		
Property Address:		
Permit Number:		
Person Performing Insp	ection:	
(Signature of Licensed N	Maintenance Provider)	
Company Name (if appl	icable):	
Company physical addr	ess:	
Company Telephone: _		
Inspection Item	Operational	Inoperative
Aerators		
Filters		
Irrigation Pumps		
Recirculation Pumps		
Sludge Condition		
Disinfection Device		
Chlorine Supply		
Electrical Circuits		
Distribution System		

Sprayfield Veget (If applicable)	ation/Seeding		
Other as Noted			
3. Repairs to sys	stem (list all components	replaced):	
4. Access ports Yes No	secured after the mainten	nance and inspection activities were con	npleted
If not secured, e	xplain:		
5. Tests require			
Test	Required Yes □ No □	Results mg/l, mpn/100 ml, or trace	Test Method
BOD (Grab)			
TSS (Grab)			
Cl2 (Grab)			
Fecal Caliform			
• •	•	s during reporting period (attach copy o	•
		ns:	

Figure 4. Typical Drainfields - Sectional View.



^{*} Credit for top surface area shall be limited to 2 feet past outside drainline.

Figure 5. Typical Drainfields

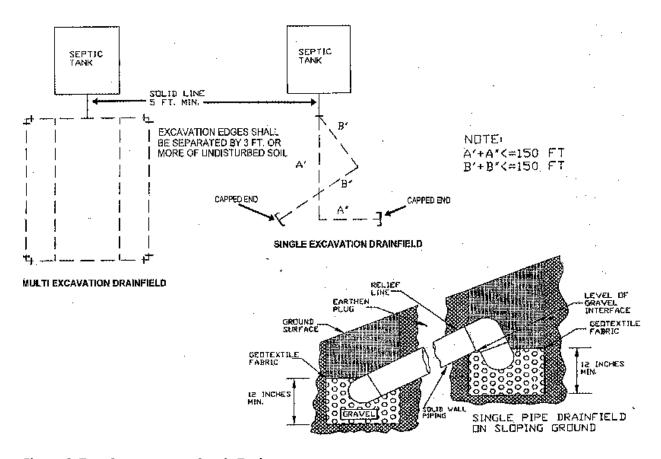
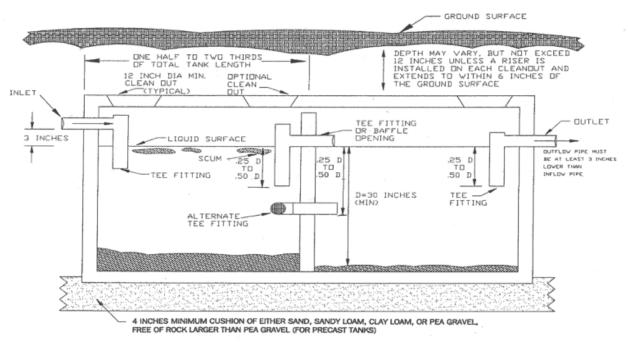
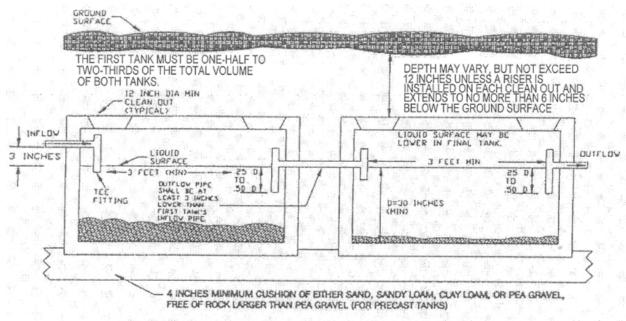


Figure 6. Two Compartment Septic Tank.



NOT INTENDED TO SERVE AS AN ENGINEERING DESIGN FOR CONSTRUCTION PURPOSES.

Figure 7. Two Septic Tanks in Series.



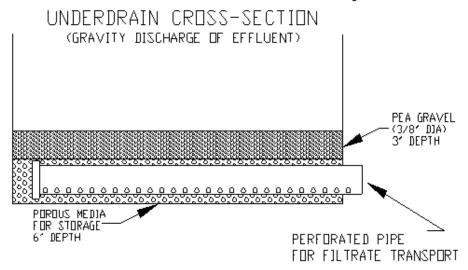
NOT INTENDED TO SERVE AS AN ENGINEERING DESIGN FOR CONSTRUCTION PURPOSES.

Figure 8 Intermittent Sand Filters TYPICAL LAYOUT INTERMITENT SAMO FILTER PUMP CHAMBER SEPTIC TANK **ORAIN**FIELD TOP VIEW UNDERDRAIN CROSS SECTION VIEW DISTRIBUTION PIPE (MAXIMUM 2' SPACINC) → WONTORING PORT 8"-12" LOAMY TOPSOIL 9" POROUS MEDIA (CRAVEL, TIRE CHIPS, ETC.) ASTM C-33 SAND (24" MINIMUM DEPTH) A (HOFEZ LACING DOWN)

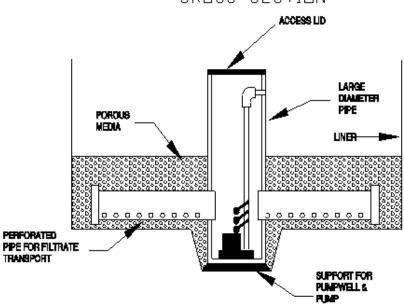
LY CHOFEZ LACING DOWN) 0000000000000000000000

NOT INTENDED TO SERVE AS AN ENCINEERED DESCRIPTOR CONSTRUCTION PROPERTY.

Figure 9
Intermittent Sand Filter Underdrain & Pumpwell



UNDERDRAIN & PUMPWELL CROSS-SECTION



NOT INTENDED TO SERVE AS AN ENGINEERED DESIGN FOR CONSTRUCTION PURPOSES.

Figure: 30 TAC §285.91(1)

TABLE I

EFFLUENT LOADING REQUIREMENTS BASED ON SOIL CLASSIFICATION

SOIL CLASS (Refer to Table VI)	LONG TERM APPLICATION (Ra) *GALLONS PER ABSORPTIVE AREA (SF) PER DAY
Ia	>0.50
Ib	0.38
II	0.25
III	0.20
IV	0.1

• The absorptive area consists of the bottom area of the excavation **PLUS** one foot of sidewall area around the full perimeter of the excavation.

The required absorptive area shall be calculated by the following formula:

ABSORPTIVE AREA = Q/R_a , Where Q is the wastewater usage rate in gallons per day (see Table III, Relating to Wastewater Usage Rate).

Figure: 30 TAC §285.91(2)

SEPTIC TANK MINIMUM LIQUID CAPACITY

- A. Determine the applicable wastewater usage rate (Q) in TABLE III of 30 TAC Chapter 285.
- B. Calculate the minimum septic tank volume (V) as follows:
- 1. For Q equal to or less than 250 gal/day:
- V = 750 gallons
- 2. For Q greater than or equal to 251 gal/day but less than or equal to 350 gal/day:
- V = 1000 gallons
- 3. For Q greater than or equal to 351 gal/day but less than or equal to 500 gal/day:
- V = 1250 gallons
- 4. For Q greater than or equal to 501 gal/day but less than or equal to 1000 gal/day:
- V = 2.5 Q
- 5. For Q greater than or equal to 1001 gal/day:

V = 1,750 + 0.75Q

AEROBIC TREATMENT UNIT SIZING FOR SINGLE FAMILY RESIDENCES, COMBINED FLOWS FROM SINGLE FAMILY RESIDENCES, OR MULTI-UNIT RESIDENTIAL DEVELOPMENTS Number of bedrooms/living area of home

Three bedrooms and < 2,501 sq. ft.

or

Less than three bedrooms and 1,500 < sq. ft. < 2,501

Minimum Aerobic Tank Treatment Capacity (gallons residential unit)

360

Four bedrooms and < 3,501 sq. ft.	480
or	
Less than four bedrooms and $2,500 < \text{sq. ft.} < 3,501$	
Five bedrooms and < 4,501 sq. ft.	600
or	
Less than five bedrooms and $3,500 < \text{sq. ft.} < 4,501$	
Six bedrooms and < 5,501 sq. ft.	720
or	
Less than six bedrooms and $4,500 < \text{sq. ft.} < 5,501$	
Seven bedrooms and < 7,001 sq. ft. or Less than seven bedrooms	840
and 5,500 < sq. ft. < 7,001	
Eight bedrooms and < 8,501 sq. ft.	960
or	
Less than eight bedrooms and 7,000 < sq. ft. < 8501	

Table III. Wastewater Usage Rate.

This table shall be used for estimating the hydraulic loading rates only. Sizing formulas are based on residential strength BOD_5 . Commercial/institutional facilities must pretreat their wastewater to 140 BOD_5 prior to disposal unless secondary treatment quality is required. For design purposes, restaurant wastewater will be assumed to have a BOD_5 of at least 1,200 mg/l after exiting the grease trap or grease interceptor.

Actual water usage data or other methods of calculating wastewater usage rates may be used by the system designer if it is accurate and acceptable to the Texas Commission on Environmental Quality or its authorized agents. If actual water use records are greater than the usage rates in this table, the system shall be designed for the higher flow.

TYPE OF FACILITY	USAGE RATE GALLONS/DAY (Without Water Saving Devices)	USAGE RATE GALLONS/DAY (With Water Saving Devices)
Single family dwelling (one or two bedrooms) - less than 1,500 square feet.	225	180
Single family dwelling (three bedrooms) - less than 2,500 square feet.	300	240
Single family dwelling (four bedrooms) - less than 3,500 square feet.	375	300
Single family dwelling (five bedrooms) - less than 4,500 square feet.	450	360
Single family dwelling (six bedrooms) - less than 5,500 square feet.	525	420
Greater than 5,500 square feet, each additional 1,500 square feet or increment thereof.	75	60
Condominium or Townhouse (one or two bedrooms) Condominium or Townhouse (each additional bedroom)	225 75	180 60

Mobile home (one or two bedrooms)	225	180
Mobile home (each additional bedroom)	75	60
Country Clubs (per member)	25	20
Apartment houses (per bedroom)	125	100
Boarding schools (per room capacity)	50	40
Day care centers (per child with kitchen)	25	20
Day care centers (per child without kitchen)	15	12
Factories (per person per shift)	15	12
Hospitals (per bed)	200	160
Hotels and motels (per bed)	75	60
Nursing homes (per bed)	100	80
Laundries (self service per machine)	250	200
Lounges (bar and tables per person)	10	8
Movie Theaters (per seat)	5	4
Office buildings (no food or showers per occupant)	5	4
Office buildings (with food service per occupant)	10	8
Parks (with bathhouse per person)	15	12
Parks (without bathhouse per person)	10	8
Restaurants - minimum effluent BOD5 quality described above this table		
Restaurants (per seat)	35	28
Restaurants (fast food per seat)	15	12
Schools (with food service & gym per student)	25	20
Schools (without food service)	15	12
Service stations (per vehicle)	10	8
Stores (per washroom)	200	160
Swimming pool bathhouses (per person)	10	8
Travel trailer/RV parks (per space)	50	40
Vet clinics (per animal)	10	8
Construction sites (per worker)	50	40
Youth camps (per camper)	30	24

Figure: 30 TAC §285.91(4)

Table IV. Required Testing and Reporting.

Type and Size of Treatment Unit	Testing Frequency	Required Tests	Minimum Acceptable Test Results
Any Treatment Method in Conjunction with Surface Application	At least once every four months	Total Chlorine Residual or	BOD ₅ and TSS Grab Samples Not To Exceed 65 mg/l 0.1 mg/l Residual in Pump Tank or Fecal Coliform Not To Exceed 200 MPN/100 ml (CFU/100 ml)
Any Secondary Treatment System	At least once every four months	None	None
Non Standard	Permit Specific	Permit Specific	Permit Specific

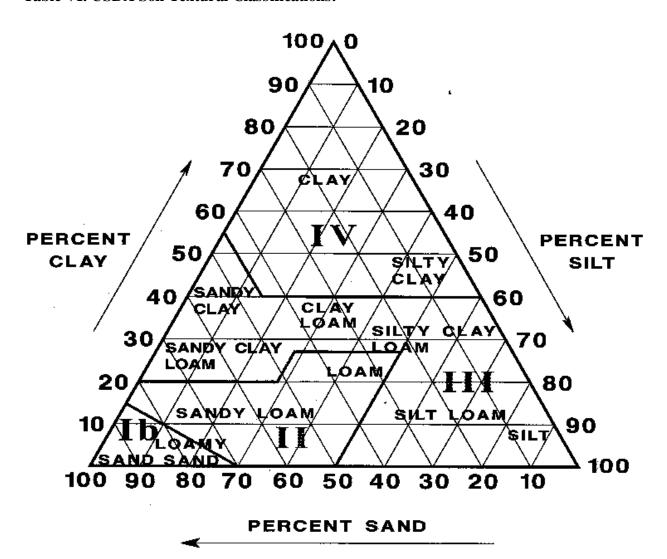
Figure: 30 TAC §285.91(5)

 $Table\ V.\ Criteria\ for\ Standard\ Subsurface\ Absorption\ Systems.$

FACTORS	SUITABLE (S)	UNSUITABLE (U)
Topography	Slopes 0-30%	Slopes greater than 30% Complex slopes
Subsoil Texture	Soil Class Ib, II, or III soils along the sidewall and two feet below the bottom of the excavation	Soil Class Ia soils along the sidewall or within two feet below the bottom of the excavation (Except for lined ET) Soil Class IV along the sidewall or within two feet below the bottom of the excavation (Except for pumped effluent and ET)
Restrictive Horizon		A restrictive horizon intersects the sidewall
HOHZOH	the sidewall or is within 24 inches below the bottom of the proposed excavation.	or is within 24 inches below the bottom of the proposed excavation (Except as indicated in §285.33(b)(1)(A)(vi))

Gravel analysis	In Class II or III soils, only; Gravel portion less than 30% and gravel greater than 2.0 mm; or	All other Class II and III soils, which contain gravel in excess of what is described as suitable
	If greater than 30% gravel, 80% of the gravel portion must be less than 5.0 mm	All other soils with greater than 30% gravel
Groundwater	No indication of seasonal groundwater anywhere within 24 inches of the bottom of the proposed excavation.	Indications of seasonal groundwater or drainage mottles anywhere within 24 inches of the bottom of the proposed excavation (Except for lined ET)
Flood Hazard	No flooding potential.	Areas located in the floodplain and regulatory floodway unless system designed according to §285.31(c)(2) Depressional areas without adequate drainage
Other		Fill material

Table VI. USDA Soil Textural Classifications.



SOIL PARTICLE SIZE:

Clay - Smaller than 0.002 mm in diameter

Silt - 0.05 to 0.002 mm in diameter

Sand - 2.0 to 0.05 mm in diameter

Gravel - Greater than 2.0 mm in diameter

mm = millimeter

Note I: Sand shall be free of organic matter and shall be composed of silica, quartz, mica, or any other stable mineral.

Note 2: Class Ia soils contain more than 30% gravel; therefore, they are not portrayed on the soil triangle.

TABLE VII

ANNUAL AVERAGE NET EVAPORATION

(EVAPORATION - RAINFALL)

REPORTING STATION	NET EVAPORATION*, RET INCHES/DAY
Amarillo	0.21
Austin	0.14
Beaumont	0.04
Big Spring	0.24
Brownsville	0.15
Chilicothe	0.20
Canyon Lake	0.15
College Station	0.12
Corpus Christi	0.15
Daingerfield	0.08
Dallas	0.14
El Paso	0.26
Fort Stockton	0.25
Houston	0.07
Laredo	0.23
Lubbock	0.21
Nacogdoches	0.06
San Antonio	0.15
San Angelo	0.23
Temple	0.15
Throckmorton	0.19
Tyler	0.08

* The calculations for all values listed include a 20% run-off consideration.

Figure: 30 TAC 285.91(8)

Table VIII. OSSF Excavation Length (3 Feet in Width or Less).

	Excavation Length (Feet)								
		Soil Class Ib			Soil Class II		Soil Class III		
Daily Sewage Flow (Q) ²	For 1.5 Foot Excavation Width ³	For 2.0 Foot Excavation Width	For 3.0 Foot Excavation Width	For 1.5 Foot Excavation Width ³	For 2.0 Foot Excavation Width	For 3.0 Foot Excavation Width	For 1.5 Foot Excavation Width ³	For 2.0 Foot Excavation Width	For 3.0 Foot Excavation Width
100	75	66	53	114	100	80	143	125	100
125	94	82	66	143	125	100	179	156	125
150	113	99	79	171	150	120	214	188	150
180	135	118	95	206	180	144	257	225	180
200	150	132	105	229	200	160	286	250	200
225	169	148	118	257	225	180	321	281	225
240	180	158	126	274	240	192	343	300	240
275	207	181	145	314	275	220	393	344	275
300	226	197	158	343	300	240	429	375	300
325	244	214	171	371	325	260	464	406	325
360	271	237	189	411	360	288	514	450	360
375	282	247	197	429	375	300	536	469	375
400	301	263	211	457	400	320	571	500	400
420	316	276	221	480	420	336	600	525	420
450	338	296	237	514	450	360	643	563	450
475	357	313	250	543	475	380	679	594	475
500	376	329	263	571	500	400	714	625	500

^{1.} To determine excavation lengths, greater than 3 feet in width or where the area and width are known, use the formulas provided in §285.33(b)(1)(A)(vii).

Table IX. OSSF System Designation.

SYSTEM DESCRIPTION	SYSTEM TYPE	PLANNING MATERIAL TO BE PREPARED BY R.S. or P.E. ²	INSTALLER REQUIREMENTS
Septic Tank & Absorptive Drainfield	Standard	No	Class I or II
Septic Tank & ET Drainfield (Unlined)	Standard	No	Class I or II
Septic Tank & ET Drainfield (Lined)	Standard	No	Class II

^{2.} To determine excavation lengths (3 feet or less in width, but greater than or equal to 1.5 feet in width) for daily sewage flows (Q) not provided in this table, use the formula provided in §285.33(b)(1)(A) (vii)(III).

^{3.} Minimum excavation width is 1.5 feet for all excavation lengths.

Septic Tank & Pumped Drainfield	Standard	No	Class I or II
Septic Tank & Leaching Chamber	Proprietary	No	Class I or II
Septic Tank & Gravelless Pipe	Proprietary	No	Class I or II
Septic Tank & Low Pressure Dosing	Non-standard	Yes	Class II
Septic Tank & Absorptive Mounds	Non-standard	Yes	Class II
Septic Tank & Soil Substitution	Non-standard	Yes	Class I or II
Septic Tank, Secondary Treatment, Filter & Surface Application	Non-standard	Yes	Class II
Aerobic Treatment & Standard Absorptive Drainfields	Proprietary	Yes	Class II
Aerobic Treatment & ET Drainfield	Proprietary	Yes	Class II
Aerobic Treatment & Leaching Chamber	Proprietary	Yes	Class II
Aerobic Treatment & Gravelless Pipe	Proprietary	Yes	Class II
Aerobic Treatment, Filter & Drip Emitter	Proprietary	Yes	Class II
Aerobic Treatment & Low Pressure Dosing	Proprietary	Yes	Class II
Aerobic Treatment & Absorptive Mounds	Proprietary	Yes	Class II
Aerobic Treatment & Surface Application	Proprietary	Yes	Class II
Any Other Treatment System		Yes	Class II
Any Other Subsurface Disposal System		(1)	(1)
Any Other Surface Disposal System		Yes	Class II
Non-Standard Treatment when Secondary Treatment Required	Non-Standard	Engineer Only	Class II
Holding Tank		No	Class I or II

⁽¹⁾ Determined by the executive director based upon review required by \$285.5(b)(2) of this Chapter (relating to submittal requirements for planning materials).

Figure: 30 TAC §285.91(10)

Table X. Minimum Required Separation Distances for On-Site Sewage Facilities. TO

	Tonles	Soil			Surface	
FROM	Tanks	Absorption	Lined Evapotransp	Sewer Pipe With	Application	Drip Irrigation
		Systems, &	iration Beds	Watertight	(Edge of	IIIIgauon
		Unlined ET	nauon beus	Joints	Spray Area)	
		Beds		Joints	Spray Area)	
Public	50	150	150	50	150	150
Water						
Wells ₂						
Public	10	10	10	10	10	10
Water						
Supply						
Lines ₂						
Wells and	50	100	50	20	100	100
Undergroun						
d Cisterns						
Private	10	10	5	105	No	10
Water Line				except at	separation	
				connection	distances	
				to structure		
Wells	50	50	50	20	50	50
Completed						
in						
accordance						
with 16						
TAC						
§76.1000(a)						
(1)						
Streams,	50	75	50	20	50	25 when
Ponds,		LPD with				$R_a < 0.1$
Lakes,		secondary				75 when
Rivers,		treatment &				Ra>0.1
Creeks		disinfection				(With
(Measured		- 50				Secondary
From						Treatment
Normal						&
Pool						Disinfection
Elevation						- 50)
and Water						
Level);						
Salt Water						
Bodies			1	1		

Figure: 30 TAC §285.91(11)

TABLE XI INTERMITTENT SAND FILTER MEDIA SPECIFICATIONS (ASTM C-33)

Particle Size Distribution				
Sieve	Particle Size	Percent Passing		
3/8 inch	9.50 mm	100		
No. 4	4.75 mm	95 to 100		
No. 8	2.36 mm	80 to 100		
No. 16	1.18 mm	50 to 85		
No. 30	0.60 mm	25 to 60		
No. 50	0.30 mm	10 to 30		
No. 100	0.15 mm	2 to 10		
No. 200	0.075 mm	3		

- 1. The sand shall have not more than 45% passing any one sieve and retained on the next consecutive sieve listed in TABLE XI.
- 2. The limit for material that can pass the No. 200 sieve shall not be more than 3%.

The fineness modulus shall not be less than 2.3 nor more than 3.1, and is defined as a numeric quantity to control the distribution of filter media particle sizes within the

3. specified range for intermittent sand filters. The finess modulus is calculated by adding the cumulative percents of samples retained on the following screens, dividing the sum by 100.

U.S. Bureau of Standards

Sieve	Particle Size
3/8 inch	9 .50 mm
No. 4	4 .75 mm
No. 8	2 .36 mm
No. 16	1.18 mm
No. 30	0.60 mm
No. 50	0 .30 mm
No. 100	0.15 mm

Figure: 30 TAC §285.91(12)

Table XII. OSSF Maintenance Contracts, Affidavit, and Testing/Reporting Requirements.

SYSTEM DESCRIPTION	Maintenance /Affidavit Required	Maintenance Activities Required	Testing and Reporting Requirements ^{2,4}
Septic Tank & Absorptive Drainfield	No	See §285.39	No
Septic Tank & ET Drainfield (Unlined) Septic Tank & ET Drainfield (Lined)	No (3) No (3)	See §285.39 See §285.39	No No
Septic Tank & Pumped Drainfield	No	See §285.39	No
Septic Tank & Leaching Chamber	No	See §285.39	No
Septic Tank & Gravelless Pipe	No	See §285.39	No
Septic Tank & Low Pressure Dosing	No	See §285.39	No
Septic Tank & Absorptive Mounds	No	See §285.39	No
Septic Tank & Soil Substitution	No	See §285.39	No
Septic Tank, Secondary Treatment, Filter & Surface Application	Yes	Entire OSSF	Test & Report
Secondary Treatment & Standard Absorptive Drainfields	Yes	Treatment System	Report
Secondary Treatment & ET Drainfield	Yes	Treatment System	Report
Secondary Treatment & Leaching Chamber	Yes	Treatment System	Report
Secondary Treatment & Gravelless Pipe	Yes	Treatment System	Report
Secondary Treatment, Filter & Drip Emitter	Yes	Entire OSSF	Report

Secondary Treatment & Low Pressure Dosing	Yes	Treatment System	Report
Secondary Treatment & Absorptive Mounds	Yes	Treatment System	Report
Secondary Treatment & Surface Application	Yes	Entire OSSF	Test and Report
Any Other Treatment System	(1)	(1)	(1)
Any Other Subsurface Disposal System	(1)	(1)	(1)
Any Other Surface Disposal System	Yes	(1)	(1)
Non-Standard Treatment and Surface Application	Yes	Entire OSSF	Test and Report (1)
Holding Tank	Yes	Pump tank as needed	Keep pump records

- (1) Determined by the permitting authority based upon review required by §285.5(b) of this title (relating to Submittal Requirements for Planning Materials).
- (2) Requirements for Planning Materials. Testing criteria and reporting frequency for those systems not covered under (1) shall be according to §285.91(4) of this title.
- (3) Required if design Q is less than required by §285.91(3) of this title.
- (4) Not required if the homeowner maintains the system.

Figure: 30 TAC §285.91(13)

TABLE XIII: DISPOSAL AND TREATMENT SELECTION CRITERIA

ON-SITE SEWAGE FACILITY® (OSSF)	SOIL TEXTURE OR FRACTURED ROCK(10) (MOST RESTRICTIVE CLASS ALONG MEDIA(1) or 2 FEET BELOW EXCAVATION)				MINIMUM DEPTH TO GROUNDWATER
Disposal Method (section) Treatment	Class Ia	Class Ib, II ⁽⁸⁾ or III ⁽⁸⁾	Class IV	Fractured Rock	MEASURED FROM BOTTOM OF MEDIA(7)
Absorptive drainfield ⁽²⁾ (285.33(b)(1))Septic tank	U	S	U	U	2 feet
Absorptive drainfield ⁽²⁾ Secondary treatment	S ⁽⁵⁾	S	U	S ⁽⁵⁾	2 feet
Lined E-T ⁽²⁾ Septic tank	S	S	S	S	N/A
Lined E-T ⁽²⁾ Secondary treatment	S	S	S	S	N/A
Unlined E-T ⁽²⁾ Septic tank	U	S	S	U	2 feet

Unlined E-T ⁽²⁾ Secondary treatment	S ⁽⁵⁾	S	S	S ⁽⁵⁾	2 feet
Pumped Effluent Drainfield ⁽³⁾ Septic tank	U	S	S	U	2 feet
Leaching chamber ⁽²⁾ Septic tank	U	S	U	U	2 feet
Leaching chamber ⁽²⁾ Secondary treatment	S ⁽⁵⁾	S	U	S ⁽⁵⁾	2 feet
Gravelless pipe ⁽²⁾ Septic tank	U	S	U	U	2 feet
Gravelless pipe ⁽²⁾ Secondary treatment	S ⁽⁵⁾	S	U	S ⁽⁵⁾	2 feet
Drip Irrigation Septic tank/ filter	U	S	S	U	2 feet
Drip Irrigation Secondary treatment/ filter	S ⁽⁵⁾	S	S	S ⁽⁵⁾	1 foot
Low Pressure Dosing Septic tank	U	S	S	U	2 feet
Low Pressure Dosing Secondary treatment	S ⁽⁵⁾	S	S	S ⁽⁵⁾	2 feet
Mound (4) Septic tank	S	S	S	S	2 feet
Mound ⁽⁴⁾ Secondary treatment	S	S	S	S	2 feet
Surface application Secondary treatment	S ⁽⁶⁾	S ⁽⁶⁾	S ⁽⁶⁾	S ⁽⁶⁾	N/A
Surface application Non-standard treatment	S ⁽⁶⁾	S ⁽⁶⁾	S ⁽⁶⁾	S ⁽⁶⁾	N/A
Soil Substitution ⁽²⁾ Septic tank	S	S	U	S	2 feet
Soil Substitution ⁽²⁾ Secondary Treatment	S	S	U	S	2 feet

S = Suitable

U = **Unsuitable**

- (1) An absorptive drainfield may be used, if a rock horizon is at least 6 inches above the bottom of the excavation, see §285.33(b)(1).
- (2) If the slope in the drainfield area is greater than 30% or is complex, the area is unsuitable for the disposal method.
- (3) Can only be installed in an area where the slope is less than or equal to 2.0%.
- (4) Can only be installed in an area where the slope is less than 10%.
- (5) Requires disinfection before disposal. A form of pressure distribution shall be used for effluent disposal in fractured or fissured rock.
- (6) Requires vegetation cover and disinfection.
- (7) When no media exists, measure from the bottom of the excavation or pipe, whichever is less.
- (8) May require gravel analysis for further suitability analysis (see §285.30(b)(1)(B)).
- (9) If OSSF is located within a Flood Hazard, see §285.31(c)(2) for special planning requirements.
- (10) Includes fissured rock.

All OSSFs require surface drainage controls if slope is less than 2%.